
Benefits Fit For You



Your 2020 Benefit Programs



INTRODUCING BENEFITS FIT FOR YOU



Please read this guide and watch the new hire video to help you decide what benefit programs are fit for you and your family in 2020.

Enroll Within 30 Days

For all benefits except the Supplemental Retirement Plan, you must enroll within 30 days of your hire date, change in employment status or life event. Otherwise, you will not be eligible for benefits until the next open enrollment period.

Other Benefit Programs

In addition to the benefits described in this brochure, Parkland offers a number of other special incentive benefits and career advancement opportunities including:

- Educational opportunities such as tuition reimbursement, and Leadership and Development training.
- On-site credit union where you can access a broad range of financial services such as savings/checking accounts, direct deposits, payroll deductions, ATM cards, audio banking, online banking and bill payment, low-interest loans and more. As a Parkland employee, you may join this state-chartered credit union and take advantage of these services.
- Wellness programs designed to show that we care. We integrate a variety of opportunities into our Benefits Fit For You total rewards package to help you live well. Combined, they can empower well-being and deliver improved results. For more information, go to the OTM Service Portal at parkland. service-now.com/otm and search for 2020 Helpful Benefits Resources > Wellness Opportunities for Parkland employees.pdf.
- Career advancement opportunities.
- Competitive pay and the opportunity to work in a high performing hospital with access to competitive benefits.



2020 Parkland Benefits-At-A-Glance

BENEFIT	HOW YOUR BENEFIT WORKS AT A GLANCE	PARTICIPATION AND HOW TO ENROLL	WHO PAYS		
IMMEDIATELY UPON HIRE					
Retirement Income Plan For Full-time Employees	You automatically contribute 6.2%. Parkland provides your vested benefit at retirement.	Full-time employees are automatically enrolled. You name a beneficiary online through MyParkland.	You and Parkland		
Mandatory Contributions For Part-time Employees	You automatically contribute 7.5% of pay.	Part-time employees are automatically enrolled. You name a beneficiary online through MyParkland.	You on a before-tax basis		
Supplemental Retirement Plan	ement Plan Roth after-tax or after-tax basis, subject to IRS limits. After one year of service, Parkland matches emroll and name a beneficiary via the Millin Benefits Service Center or MillimanBene		You and Parkland		
	\$1 for \$1 up to 6% of pay for full-time and part-time-with-benefits employees.				
Employee Assistance Program (EAP)	Confidential counseling to help when personal problems affect relationships at home and work	Available to all employees and their dependents. No enrollment is required.	Parkland		
Medical – Parkland Employee Health Plan (PEHP)	Use providers from Parkland and UnitedHealthcare Choice Plus networks as well as go to out-of-network providers.	Full-time and part-time-with-benefits employees choose whether to participate. You may enroll yourself and eligible dependents online through MyParkland. If enrolling your spouse/same gender domestic partner, complete the Working Spouse Health Coverage verification process.	You on a before-tax basis and Parkland		
Pharmacy for Parkland Employee Health Plan	Based on prescriber, fill prescriptions at Parkland or MedImpact retail pharmacies, or through Parkland or MedImpact Direct mail-order service.	Employees and their dependents who are covered by the PEHP	You and Parkland		
Critical Illness Insurance, Group Accident Insurance and Hospital Indemnity	Offer an extra layer of protection for you and your family when accidents or illnesses occur.	All employees and their dependents may choose whether to participate. You enroll through MyParkland.	You on an after-tax basis		
Legal Protection Program	Offers resources to resolve legal matters such as completing a will or creating a power of attorney.	All employees may choose whether to participate. You enroll through MyParkland.	You on an after-tax basis		
Pet Insurance Program	Offers financial protection when your pet is injured or becomes ill.	All employees may choose whether to participate. To enroll, call or visit the vendor's website.	You on an after-tax basis		
FIRST DAY OF THE MONTH FO	DLLOWING YOUR DATE OF HIRE (or on your date of him	e if first day of the month)			
Dental	Dental Health Maintenance Organization (DHMO) or Dental Preferred Provider Organization (DPPO)	Full-time and part-time-with-benefits employees choose whether to participate. You may enroll yourself and eligible dependents online through MyParkland.	You on a before-tax basis		
Vision	Provides vision benefits for routine eye care, including exams, frames and lenses, and contact lenses.	Full-time and part-time-with-benefits employees choose whether to participate. You may enroll yourself and eligible dependents online through MyParkland.	You on a before-tax basis		
AFTER 30 DAYS OF EMPLOYN	MENT				
Supplemental Life Insurance	Choose up to 5½ times annual salary (maximum of \$1 million) for you as well as coverage for your dependents.	Full-time and part-time-with-benefits employees choose whether to participate. You may enroll yourself and your eligible dependents online through MyParkland.	You on an after-tax basis		
Accidental Death & Dismemberment (AD&D) Insurance	\$10,000 - \$500,000 coverage for employees only, or \$10,000 - \$500,000 coverage for employees and lower coverage amounts for dependents	Full-time and part-time-with-benefits employees choose whether to participate. You may enroll yourself and eligible dependents online through MyParkland.	You on an after-tax basis		
AFTER 90 DAYS OF EMPLOYN	MENT				
Flexible Spending Accounts (FSAs)	Health Care Spending Account Dependent Care Spending Account	All employees may choose whether to participate. You may enroll online through MyParkland.	You on a before-tax basis and Parkland		
Disability	After 42 consecutive days of disability, the Core Plan pays 50% of your biweekly earnings if you are disabled due to an illness or injury. You may buy up to a 60% benefit or buy down to a 14-day waiting period.	Full-time and part-time-with-benefits employees are automatically enrolled in the Core Plan. You may enroll online through MyParkland for the Buy-Up, Buy-Down and Combined Plans.	Parkland for Core Plan; you (on a before-tax basis) for Buy-Up, Buy-Down and Combined Plans		
AFTER 180 DAYS OF EMPLOY	MENT				
Basic Life Insurance	For full-time employees, 1½ times annual salary For part-time-with-benefits employees, ½ times annual salary. Minimum benefit is \$20,000; maximum benefit is \$1 million.	Full-time and part-time-with-benefits employees are automatically enrolled. You name a beneficiary online through MyParkland.	Parkland		

WHAT'S INSIDE

- 5 Coverage And Cost
- 7 My Parkland ... How To Enroll
- 9 Medical Benefits
- **13** Pharmacy Benefits
- **15** Dental Benefits
- **17** Vision Care Benefits
- **18** Life Insurance
 - Basic Life Insurance
 - Supplemental Life Insurance
- 19 Accidental Death & Dismemberment (AD&D) Insurance
- **20** Disability Benefits
- **21** Paid Time Off (PTO)
- **22** Flexible Spending Accounts (FSAs)
 - Health Care Spending Account
 - Dependent Care Spending Account
- **26** Retirement Benefits
 - Retirement Income Plan
 - Part-Time Mandatory Contributions
 - Supplemental Retirement Plan
- **30** Voluntary Benefits
 - Critical Illness Insurance
 - Group Accident Insurance
 - Hospital Indemnity
- **32** Additional Benefit Programs
 - Parkland's Employee Discount Program
 - Auto & Home Insurance
 - Legal Protection Program
 - Pet Insurance Program
 - Tuition Reimbursement
 - Employee Assistance Program (EAP)
- **34** Notices
 - Privacy Reminder Notice
 - Women's Health and Cancer Rights Act of 1998
 - Newborns' and Mothers' Health Protection Act
 - Medicaid and the Children's Health Insurance Program (CHIP)
 - Health Insurance Marketplace Notice
 - Medicare Notice
- **42** Parkland Benefit Resources

COVERAGE AND COST

YOUR ELIGIBLE DEPENDENTS

The Benefits-At-A-Glance chart on page 3 of this brochure describes who may participate and how to enroll in your benefits. For most plans, if you enroll, you may cover yourself and eligible family members, as described in the Summary Plan Descriptions (posted on the Parkland Intranet) or plan documents.

You may choose to cover your eligible family members under the medical, dental, vision and AD&D plans that you choose for yourself. Eligible family members may also receive benefits for supplemental life insurance. Eligible family members are automatically covered under the Employee Assistance Program (EAP).

PAYING FOR COVERAGE

Parkland provides the full cost for EAP, core disability plan and basic life insurance, if you are eligible. Additionally, Parkland helps you save for retirement, and pays a large portion of the cost of your medical and pharmacy benefit programs.

Rates for optional benefits such as medical, dental, vision, life and AD&D insurance, and supplemental voluntary insurance coverages (Critical Illness Insurance, Group Accident Insurance and Hospital Indemnity) are in this brochure and online at MyParkland, which is the employee self-service section of our PeopleSoft system. When paying on a before-tax basis, you save money as you pay for the benefit before federal income and Medicare taxes are deducted from your paycheck. Benefit coverages and deductions will begin based upon the effective date of your coverage in the plans.

ENROLLING FOR COVERAGE

As A New Hire. If you are eligible, you are automatically enrolled in the Retirement Income Plan (if full-time), part-time mandatory contributions, EAP, core disability and basic life insurance. The optional benefits you choose when you enroll are in effect for the rest of the calendar year.

Pages 7 and 8 of this brochure describe how to enroll for optional benefits and how to designate your beneficiary for the Retirement Income Plan, basic life insurance, supplemental life insurance and AD&D insurance through MyParkland. If you do not complete your online benefits enrollment by the deadline as a new hire, you may not enroll for benefits until the next open enrollment unless you have a qualified life event. Additionally, you will not be enrolled for coverage under any optional plan.

As a new hire, you must enroll in all benefits (other than the Supplemental Retirement Plan) within 30 days of your hire date for coverage to begin when you become eligible. Review your options carefully. Once you enroll, you will not have an option to make changes until the next open enrollment or when you have a qualified live event.

- To enroll for pet insurance, log on to the Nationwide website.
- To enroll for all other optional benefits except for the Supplemental Retirement Plan, log on to MyParkland.
- To enroll in the Supplemental Retirement Plan, log on to MillimanBenefits.com or call the Milliman Benefits Service Center at 1.800.995.2608. You may update your enrollment in the Supplemental Retirement Plan at any time.

Contact information for your benefits is included on the **Benefit Resources** page of this brochure.



TO COVER ELIGIBLE DEPENDENTS

The law requires that you provide Parkland with a Social Security number for all covered dependents in the medical plan.

REQUIRED DOCUMENTATION TO COVER ELIGIBLE DEPENDENTS

As part of the dependent eligibility verification process for the medical, dental or vision plans, you will be required to submit documentation to prove your relationship, including marriage certificates, Affidavits of Domestic Partnership, birth certificates and tax returns.

A request for dependent eligibility verification will be mailed to your home address from Impact Interactive.



Depending on the nature of your status change, you are allowed to add or drop a dependent, or elect to waive coverage through MyParkland. Any changes in coverage must be consistent with your change in life or employment status. Changes will be effective on the date of the status change, as long as you notify the Benefits department within 30 days of the event.

Note: References to domestic partner throughout this brochure are to same gender domestic partners.

CHANGING YOUR COVERAGE

In accordance with federal law, you may change your benefit elections during the year only if you have a life event or employment status change. Please review your enrollment carefully to be sure that your choices will fit your situation throughout the year.

This chart provides an overview of life events and employment status changes and how you may change your benefits for your dependents. If you have questions, contact Shared Services at 469.419.3000 (ext. 7-3000).

IN THE EVENT THAT	WITHIN 30 E EVENT, YO ADD	DAYS OF THE OU MAY DROP	HOW TO ADD OR DROP DEPENDENTS
Your Marital/Domestic Partnership* Status Changes			
 You get married/divorced, qualify for an Affidavit of Domestic Partnership in 2020 or dissolve a same gender domestic partnership 	Yes	Yes	MyParkland
Your Dependent Eligibility Status Changes			
Add a dependent through birth or adoption	Yes	No	MyParkland
Add a dependent through legal guardianship	Yes	No	OTM Shared Services
Your dependent dies or you lose legal guardianship	Yes	Yes	OTM Shared Services
Your Spouse's/Domestic Partner's Coverage Changes			
 Your spouse's/qualified domestic partner's medical or dental coverage ends 	Yes	No	OTM Shared Services
Your Spouse/Domestic Partner Changes Employment Status			
Your spouse/qualified domestic partner begins			
employment or changes from part-time to full-time	No	Yes	OTM Shared Services
 Your spouse/qualified domestic partner involuntarily loses coverage, changes from full-time to part-time or terminates employment 	Yes	No	OTM Shared Services
You Change Employment Status			
You begin an unpaid leave of absence	No	Yes	MyParkland
 You change your employment status (for example, from part-time to full-time or full-time to part-time)** 	No	Yes	MyParkland
You become disabled and are receiving disability benefits	No	Yes	MyParkland

^{*} Qualifications for same gender domestic partner benefits may be found in the Affidavit of Domestic Partnership.
** You will also attend an orientation session on or near the date when your employment status changes.

ENROLLING NEWBORNS AND OTHER CHILDREN

(Through adoption placement, adoption or quardianship)

You have up to 30 days after the birth, placement for adoption, adoption of your child(ren) or appointment as legal guardian to add the child(ren) to your medical plan, even if you already have dependent coverage. If you do not enroll your newly acquired child(ren) within this time period, you will not have the opportunity to enroll them for coverage until the next open enrollment.

IF YOU LEAVE PARKLAND

If your employment with Parkland ends, you will receive a letter as soon as administratively possible explaining how your benefits can continue in accordance with COBRA (Consolidated Omnibus Budget Reconciliation Act of 1985). If you are a new hire, letters explaining your rights and those of your dependents to continue group health coverage if you leave Parkland will be mailed to your home. Additionally, read the notices on pages 35-39 related to free or low-cost health coverage for you and your children and to the Health Insurance Marketplace.

MYPARKLAND ... HOW TO ENROLL

A Guide to Online Benefits Enrollment

Enrolling for benefits is quick and easy with Parkland's online enrollment system. From home and most work computers, you can enroll using the web-based MyParkland on our PeopleSoft Self-Service System. The enrollment system gives you a one-stop shop for enrolling, finding benefit summaries and forms, and linking to vendor websites.

3 EASY STEPS TO ENROLL ONLINE

- Access the PeopleSoft site from the Intranet or visit PeopleSoft from your home computer at https://hr.pmh.org/psp/pshr/?cmd=login.
- 2 Enter your:
 - User ID, which is your Parkland employee ID number, and
 - **Default Password**, which is phhs plus the last four digits of your Social Security number.
- After clicking Sign In, click on My Parkland/Benefits/Benefits Enrollment. Then, follow the prompts to enroll. After you make your elections, click **Submit**. You will be directed to the **Authorization Page**. From this page, you will be asked to click **Submit** again to finalize your benefit choices.

LOG ON TO PEOPLESOFT

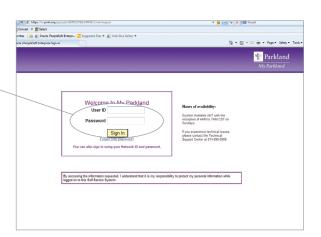
Enter your User ID, which is your Parkland employee ID number, and Default Password, which is **phhs** plus the last four digits of your Social Security number.

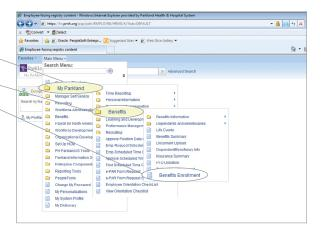
NAVIGATE TO MYPARKLAND

MyParkland provides employees with self-service access to enroll in benefits, view current benefit elections and review or modify your personal information, such as home address.

To Enroll:

- Select the **Benefits** link.
- Select Benefits Enrollment to open your New Hire Enrollment record.

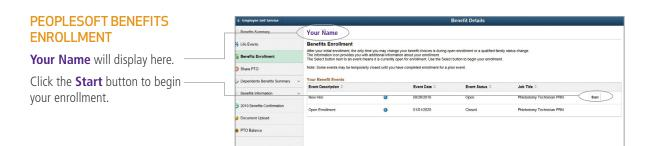






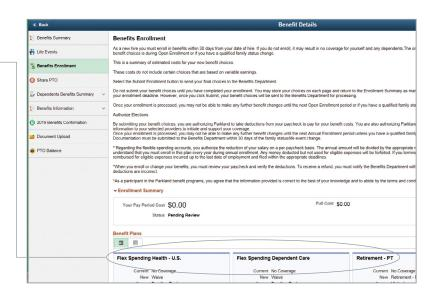
SUPPLEMENTAL RETIREMENT PLAN

To enroll in the Supplemental Retirement Plan, go to MillimanBenefits.com. You are eligible for this benefit upon your date of hire. You can enroll any time after you receive your first paycheck.



PEOPLESOFT BENEFITS ENROLLMENT (New Hire)

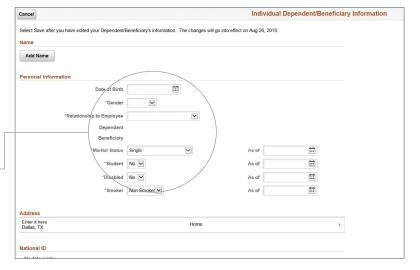
Click each Benefit Plan to enrollfor coverage.



INDIVIDUAL DEPENDENT/ BENEFICIARY INFORMATION

To name your beneficiary for basic life, supplemental life, AD&D insurance and the Retirement Income Plan:

- Enter personal information (including Social Security number) about your dependent/beneficiary. You must enter information in the required fields (see asterisks on the screen).
- Click **Save** in the upper right corner after entering.
- Return to the appropriate benefit plan to enter the percentage each beneficiary will receive.



You will name your beneficiary for the Supplemental Retirement Plan at MillimanBenefits.com.

ABOUT MYPARKLAND

You enroll for benefits through MyParkland, which provides employee self-service. From MyParkland, you can:

- Review or modify your personal information.
- View your Paid Time Off (PTO).
- View your paycheck.

From the Benefits section, you can:

- Review your current benefits.
- Change your beneficiary/dependent information.
- Access benefit company information.
- Submit a family status change.
- Enroll for benefits.

SPECIAL NOTE ABOUT NAMING YOUR BENEFICIARY

In PeopleSoft, you must go into each plan listed to the right to designate your beneficiary, even if you are naming the same beneficiary for all plans.

MEDICAL BENEFITS

You and your eligible dependents may participate in the Parkland Employee Health Plan (PEHP) immediately upon hire. The Parkland Employee Health Plan includes three tiers of coverage. You may go to a doctor in any of these tiers.

Tier 1

To receive the highest level of benefits and pay the lowest copay, use Tier 1 providers, including Parkland doctors or UT Southwestern physicians with Parkland privileges. Tier 1 facilities include Parkland Memorial Hospital, the Employee Physician Office (EPO), Community Oriented Primary Care (COPC) centers and Children's Medical Center.

Tier 2 Go to a Tier 2 provider/facility in the UnitedHealthcare Choice Plus Network through UMR to receive Tier 2 benefits. If you go to a UTSW/Aston facility, you will be using a Tier 2 facility.

Tier 3 Use any provider/facility outside of the Tier 1 or Tier 2 networks, and receive out-of-network Tier 3 benefits.

You may go to Parkland providers for some services, UMR providers for other services, and out of network for providers who are not in Tier 1 or 2.

For care using a Tier 1 provider, you pay:

- \$0 copay for routine annual physicals (including annual lab and annual X-ray services).
- No deductible/coinsurance for routine radiology services at Parkland, Children's Medical Center
 or William P. Clements Jr. University Hospital if your provider has Parkland privileges. Invasive/
 contrast and diagnostic services will be subject to your deductible and coinsurance.
- \$20 copay for office visits to a primary care physician (PCP).
- \$50 copay for specialist care office visits.
- \$35 copay for urgent care.
- \$250 copay for a visit to the hospital emergency room.
- \$500 per person and \$1,000 per family deductible with 10% coinsurance for inpatient and outpatient hospital services.

For care using a Tier 2 provider, you pay:

- \$0 copay for routine annual physicals (including annual lab and annual X-ray services).
- \$30 copay for office visits to a PCP.
- \$50 copay for specialist care office visits.
- \$50 copay for urgent care.
- \$250 copay for a visit to the hospital emergency room.
- \$1,500 per person and \$4,500 per family deductible with 30% coinsurance for inpatient and outpatient hospital services.

For care in Tier 3:

- After you have met a \$3,000 deductible (\$18,000 per family), the plan pays 50% of reasonable and customary (R&C) charges. You pay 50% of the remaining R&C charges plus any charges above the R&C amount.
- The plan pays 100% of covered expenses after you reach the plan's maximum out-of-pocket expense (\$15,000 per person or \$48,000 per family).
- In most cases, you must file claims to receive benefits. For more information, call UMR, a UnitedHealthcare Company, at 1.877.370.0320.



WHAT'S YOUR PCP'S TIER?

You are not required to choose a PCP and do not need a referral to see a specialist. However, a PCP gives you and your dependents a valuable resource and a personal health advocate. The amount you will pay for covered services will be based on the tier classification of your doctor - including PCPs or specialists. A Tier 1 provider directory can be found on the HR section of the Parkland Intranet site at phhs.sharepoint.com. You can locate Tier 2 providers at **umr.com**.

HEALTH INSURANCE MARKETPLACE COVERAGE

In the back of this brochure, you will find the Health Insurance Marketplace Coverage notice that informs you of the creation of health insurance exchanges required by the Affordable Care Act (ACA). The notice describes the services provided by the exchanges.

Refer to the charts on pages 10 and 11 to see how the PEHP pays benefits on covered services.

COVERED SERVICES

When you seek covered services through the Parkland Employee Health Plan, each tier offers a different benefit structure. Once you reach the calendar year out-of-pocket maximum, the plan pays 100% of eligible charges for the remainder of the plan year.

SERVICE	TIER 1 Parkland Network You Pay	TIER 2 UnitedHealthcare Choice Plus Network You Pay	TIER 3 Out of Network You Pay
Calendar-Year Deductible	\$500/person (applies to coinsurance only) \$1,000/family (applies to coinsurance only)	\$1,500/person (applies to coinsurance only) \$4,500/family (applies to coinsurance only)	\$3,000/person \$18,000/family
Calendar-Year Out-of-Pocket (Includes deductible; excludes copays, amounts over plan limits and penalties)	After you pay: • \$2,500/person or • \$6,000/family plan pays 100% of covered expenses	After you pay: • \$6,000/person or • \$13,000/family plan pays 100% of covered expenses	After you pay: • \$15,000/person or • \$48,000/family plan pays 100% of covered expenses
Lifetime Maximum	Unlimited	Unlimited	Unlimited
Physician Services Primary care office visit Specialist care office visit	\$20 copay/visit \$50 copay/visit	\$30 copay/visit \$50 copay/visit	50% coinsurance after deductible 50% coinsurance after deductible
Laboratory and X-Ray Services (Office visit only)	0%	0%	50% coinsurance after deductible
Radiology Services (Invasive/contrast and diagnostic services subject to your deductible and coinsurance)	No deductible/coinsurance for routine radiology services at Parkland, Children's Medical Center or William P. Clements Jr. University Hospital	30% coinsurance after deductible	50% coinsurance after deductible
Routine Diagnostic Services	0%	0%	50% coinsurance after deductible
Maternity Care Initial visit to confirm pregnancy Subsequent physician services including delivery Hospitalization (per admission)	\$20 or \$50 (based on provider) 10% coinsurance after deductible 10% coinsurance after deductible	\$30 or \$50 (based on provider) 30% coinsurance after deductible 30% coinsurance after deductible	50% coinsurance after deductible 50% coinsurance after deductible 50% coinsurance after deductible
Emergency Services (Actual emergency always covered) Hospital emergency room visit (not charged if admitted) Urgent care/outpatient facility Ground ambulance services (for emergencies only)	(If not a true emergency, 10% coinsurance after deductible) \$250 copay/visit \$35 copay/visit \$0 copay	(If not a true emergency, 30% coinsurance after deductible) \$250 copay/visit \$50 copay/visit \$0 copay	(If not a true emergency, 50% coinsurance after deductible) \$250 copay/visit 50% coinsurance after deductible \$0 copay
Hospital Admission (Inpatient) • For each admission	10% coinsurance after deductible	30% coinsurance after deductible	50% coinsurance after deductible
Durable Medical Equipment	10% coinsurance after deductible	10% coinsurance after deductible	50% coinsurance after deductible
Skilled Nursing Care in Facility* • Up to 60 days/year instead of acute hospital care	10% coinsurance after deductible	10% coinsurance after deductible	50% coinsurance after deductible
Home Health Care • Home nursing visits prescribed by a doctor	10% coinsurance after deductible	10% coinsurance after deductible	50% coinsurance after deductible

^{* 60} days combined maximum per calendar year for skilled nursing facility, rehabilitation (inpatient and outpatient) and sub-acute facilities

COVERED SERVICES (continued)

SERVICE	TIER 1 Parkland Network You Pay	TIER 2 UnitedHealthcare Choice Plus Network You Pay	TIER 3 Out of Network You Pay
Outpatient Medical Services In physician's office In hospital (day surgery)	\$20 or \$50 copay (based on provider) 10% coinsurance after deductible (at Parkland facilities only)	\$30 or \$50 copay (based on provider) 30% coinsurance after deductible	50% coinsurance after deductible 50% coinsurance after deductible
Rehabilitation Services* Outpatient (up to 60 days/year)	\$20 copay/visit	\$30 or \$50 copay/visit	50% coinsurance after deductible
• Inpatient (up to 60 days/year)	10% coinsurance after deductible	(based on provider) 10% coinsurance after deductible	50% coinsurance after deductible
Hospice Care (If pre-authorized)	10% coinsurance after deductible	10% coinsurance after deductible	50% coinsurance after deductible
Mental Health Services Outpatient Inpatient	\$20 copay/visit 10% coinsurance after deductible	\$20 copay/visit 10% coinsurance after deductible	50% coinsurance after deductible 50% coinsurance after deductible
Substance Abuse Services Outpatient Inpatient	\$20 copay/visit 10% coinsurance after deductible	\$20 copay/visit 10% coinsurance after deductible	50% coinsurance after deductible 50% coinsurance after deductible
Family Planning Services Family planning counseling Infertility testing and treatment	\$20 or \$50 copay/visit \$20 or \$50 copay/visit	\$30 or \$50 copay/visit \$30 or \$50 copay/visit	(All services must be pre-authorized), 50% coinsurance after deductible 50% coinsurance after deductible
• Sterilization procedure	\$20 or \$50 copay/visit or 10% coinsurance after deductible if admitted	\$30 or \$50 copay/visit or 30% coinsurance after deductible if admitted	50% coinsurance after deductible
Medically necessary pregnancy termination Outpatient Inpatient	\$50 copay/visit 10% coinsurance after deductible	30% coinsurance after deductible 30% coinsurance after deductible	50% coinsurance after deductible 50% coinsurance after deductible
Routine Health Assessments Routine physicals, including well adult checkups, well woman care and well baby/	\$0 copay/visit	\$0 copay/visit	50% coinsurance after deductible
well child care Routine adult/child lab and X-rays Annual mammogram (including 3D), PSA (prostate-specific antigen) and pap smear	Included in above copay if billed by separate facility Included in above copay if billed by separate facility	Included in above copay if billed by separate facility Included in above copay if billed by separate facility	50% coinsurance after deductible 50% coinsurance after deductible
mmunizations for You and Your Eligible Dependents	\$0 copay/visit	\$0 copay/visit	50% coinsurance after deductible
Hearing Aids (Up to \$2,000 every 36 months for each device)	\$0 copay	\$0 copay	50% coinsurance after deductible
Routine Hearing and Speech 1 exam per year)	100%	100%	50% coinsurance after deductible
Allergy Testing and Evaluation • Testing • Serum and injections • Physician visits	\$20 or \$50 copay/visit 100% \$20 or \$50 copay/visit	\$30 or \$50 copay/visit 100% \$30 or \$50 copay/visit	50% coinsurance after deductible 50% coinsurance after deductible 50% coinsurance after deductible

^{* 60} days combined maximum per calendar year for skilled nursing facility, rehabilitation (inpatient and outpatient) and sub-acute facilities

Please Note: For a list of covered services, please refer to the PEHP Plan Document posted in the Benefits section on the Parkland Intranet site at **phhs.sharepoint.com**.



MATERNITY MANAGEMENT PROGRAM

When your new bundle of joy is set to arrive, think about this benefit! Parkland Employee Health Plan members who are enrolled in the Maternity Management Program and have their babies at Parkland will pay only a \$500 copay for the birth. This copay covers everything hospital bill, doctor's bill and anesthesiologist bill (if applicable). To enroll, call UMR at 1.877.370.0320 and follow the prompts to the Maternity Management Program.

You must enroll in your first or second trimester of pregnancy and fully participate in the services offered by the Maternity Management Program to receive prenatal care at no cost.

WEIGHT LOSS PROGRAM

Interested in getting in shape? Eligible PEHP participants can take advantage of the weight loss program explained at realappeal.com.

WANT TO LIVE LIFE WITHOUT TOBACCO?

Call UMR at 1.800.207.7680 to enroll in tobacco cessation coaching, available at no cost to you and your dependents.

UMR TOOLS TO KEEP YOU INFORMED

Through UMR, Parkland Employee Health Plan members have access to many convenient tools.

At **umr.com**, you will find online information about PEHP/UMR benefits for you and your dependents. You can learn about:

- **Disease Management Program**, which helps you manage symptoms related to asthma, diabetes, heart disease, lower back pain and chronic obstructive pulmonary disease (COPD). This program provides support for chronic conditions through information and one-on-one counseling with the disease management nurse.
- Your Personal Benefits Information. Your UMR Member Information Center is available 24 hours a day, 7 days a week at umr.com, where you can:
 - Find claim status and details, including deductibles and coinsurance,
 - Find costs of tests and medical visits,
 - Search for a doctor based on your individual plan, and
 - Do much more ... and it's all secure!

For details on these tools, log on to **umr.com** or contact them at 1.877.370.0320.

24-hour Nurseline gives you 24-hour access to a registered nurse. You may also listen to audio tapes on a variety of health topics.

UTILIZATION REVIEW

To help you determine if the services you receive are a covered benefit, UMR performs utilization review and provides pre-authorization on certain services, including:

Predetermination of Benefits. Your physician may request a predetermination of benefits prior to delivery of services to confirm whether a procedure or treatment is covered. This process should be requested from UMR prior to receiving any service that you think might not be covered to determine eligibility, covered services, benefits and any limits. For more information, your physician should call 1.877.370.0320.

Hospital Pre-Admission Certification. Requests for non-emergency hospital stays other than a maternity stay must be approved in advance. Precertification is not required for a maternity stay of 48 hours for vaginal deliveries or 96 hours for cesarean sections.

Continued Stay Review. In order to stay in the hospital beyond the number of days approved during the precertification process, your hospital stay will be subject to a continued stay review by the medical plan administrator.

Case Management. This service is designed to help guide your care if your medical condition puts you at risk for medical complications, or if you need rehabilitation or additional health care support. The program strives to balance quality and cost-effective care while maximizing your quality of life.

Please Note: Your doctor will coordinate precertification if you are seeing a Tier 1 or Tier 2 provider. You are responsible for obtaining approval for a hospital admission if you see a Tier 3 provider. If you do not use the precertification or continued stay review programs when you are hospitalized, you may pay a penalty or have a reduction in benefits.

PHARMACY BENEFITS

If you enroll in the PEHP, the type of provider that writes your prescription will determine where you can fill your prescription.

	YOU MAY FILL YOUR PRESCRIPTIONS AT	
Tier of Provider Writing Prescription	Parkland Central Pharmacy, COPC Pharmacy or Parkland Mail Order	Retail Pharmacies In MedImpact Broad Network or MedImpact Direct Mail-Order Service
Tier 1 Provider at a Parkland Facility	Yes	Yes
Tier 1 Provider at a Non-Parkland Facility or Tier 2 Provider in the UnitedHealthcare Choice Plus Network	No	Yes
Tier 3 Out-Of-Network Provider	No	Yes

You have the convenience of going to the Parkland Central Pharmacy, a Community Oriented Primary Care (COPC) pharmacy or a retail pharmacy in the MedImpact network. To fill 90-day supply prescriptions for medications taken on an ongoing basis, you may use the Parkland mail-order service for prescriptions written by a Tier 1 provider at a Parkland facility. For prescriptions written by a Tier 1 provider not at a Parkland facility or a Tier 2 provider, you may use the MedImpact Direct mail-order service or Walgreens pharmacies. You must obtain all specialty medications through Parkland's pharmacies or the MedImpact ChoiceSpecialty Network. Specialty drugs are generally injectable, infused, oral or inhaled drugs that require close supervision and monitoring.

AMOUNT PEHP MEMBERS PAY FOR PRESCRIPTION DRUGS

RETAIL PHARMACIES (Up to 30-day supply)	GENERIC	PREFERRED BRAND	NON-PREFERRED BRAND
Specified Parkland Onsite Pharmacies*	\$10 copay	\$20 copay	\$40 copay
Walgreens Pharmacies**	\$20 copay**	\$45 copay**	\$75 copay**
MedImpact Broad Network	40% coinsurance \$30 minimum \$45 maximum	40% coinsurance \$75 minimum \$125 maximum	50% coinsurance \$100 minimum \$175 maximum
Out-Of-Network	100%	100%	100%

^{*} Requires a prescription written by a Parkland provider at a Parkland facility.

^{**} For prescriptions written by a Tier 2 provider or a Tier 1 provider not at a Parkland facility, you may obtain a 90-day supply from a Walgreens pharmacy. The cost will be three times the cost of a 30-day supply.

MAIL ORDER (90-day supply)	GENERIC	PREFERRED BRAND	NON-PREFERRED BRAND
Parkland Mail Order*	\$25 copay	\$50 copay	\$100 copay
Med Direct Mail Order	\$50 copay	\$115 copay	\$190 copay

^{*} Requires a prescription written by a Parkland provider at a Parkland facility. The Parkland mail-order service is intended for 90-day supply prescriptions only. To obtain a 30-day supply of medication, you will need to go to a Parkland or retail pharmacy. For 90-day supply prescriptions written by other providers, use Med Direct Mail Order service.

YOUR MAIL-ORDER SERVICE

With mail order, you can receive up to a 90-day supply of your medicine. The first time you fill a prescription through the mail-order service, it's a good idea to ask your provider for two prescriptions — one that you can fill immediately and one that you can fill through the mail-order service.

For prescriptions written by a Parkland provider at a Parkland facility, use the Parkland mailorder service to fill prescriptions that you are taking on an ongoing basis. You may submit your prescriptions and refill requests through the online refill page on the Parkland Intranet under **Pharmacy Employee Online Refills** or by fax at 214.590.2879.

For more information about the Parkland mail-order service (for prescriptions written by Tier 1 providers at Parkland facilities), call 214.590.1400.



ABOUT MEDIMPACT

MedImpact Healthcare Systems, Inc. administers pharmacy benefits for the PEHP. MedImpact is the nation's largest independent privately owned pharmacy benefit manager, with a network of 64,000 pharmacies including major chains and various independent pharmacies.

1.800.788.2949

medimpact.com/ members

MEDIMPACT DIRECT MAIL ORDER

1.855.873.8739

Monday through Friday 7 a.m. to 7 p.m. Central time

Saturday

8 a.m. to 4 p.m. Central time



WHAT IS A PREFERRED DRUG LIST?

A preferred drug list, also called a formulary, is a list of medications designated for coverage (both from a therapeutic and an economic standpoint) through your PEHP benefits. The list includes medications proven to be safe, effective and affordable for certain diseases and conditions.

SPECIALTY DRUG BENEFIT

V	What You Will Pay To Fill a 30-Day Supply of a Specialty Drug				
Specialty Drug Tier	Parkland Pharmacy	Non-Parkland Pharmacy (MedImpact ChoiceSpecialty Network)			
Tier 1*	20% coinsurance up to a maximum of \$100	25% coinsurance up to a maximum of \$150			
Tier 2*	35% coinsurance up to a maximum of \$300	40% coinsurance up to a maximum of \$350			
Tier 3*	40% coinsurance up to a maximum of \$500	50% coinsurance up to a maximum of \$600			
Out of Network	100%	100%			

^{*} Each specialty drug tier reflects a specialty drug type.

The PEHP formulary includes **hormone therapy drugs** for a diagnosis of gender dysphoria. Any drugs that are considered specialty items will be paid under the Specialty copay category. Physicians are required to submit a Prior Authorization for approval from the PEHP before the medication can be paid under the PEHP.

GENERIC VS. BRAND-NAME DRUGS

The pharmacy program divides medications into three categories:

Generic – These drugs contain the same active ingredients and are subject to the same standards as brand-name drugs with respect to quality, strength and purity. Using a generic drug offers the lowest cost option, regardless of where you fill your prescription. To save money, ask your doctor to prescribe a generic, when it is available. Generics can cost 25% to 75% less than brand-name drugs yet are equally as effective.

Preferred Brand-Name — This category includes brand-name drugs with no generic equivalent that are included on the preferred drug list, which is a formulary.

Non-Preferred Brand-Name — This category includes brand-name drugs that have generic equivalents, or another brand-name option on the preferred drug list. You will pay more money to fill a prescription from this list. You and your doctor may decide that a medication in this category is best for you.

YOUR 2020 BIWEEKLY PAYROLL DEDUCTIONS FOR MEDICAL

		PARKLAND EMPLOYEE HEALTH PLAN (PEHP)				
		Full-Time Emp	oloyees Whose Annua	l Wages Are		Part-Time Employees
Coverage Category	Under \$27,000	\$27,000 – \$45,000	\$45,001 – \$65,000	\$65,001 – \$100,000	Over \$100,000	With Benefits
Employee Only	\$30.00	\$42.92	\$55.38	\$69.23	\$72.44	\$124.71
Employee Plus Children	\$80.77	\$113.08	\$143.08	\$175.38	\$205.25	\$327.22
Employee Plus Spouse/ Employee Plus Same Gender Domestic Partner*	\$99.23	\$138.46	\$177.69	\$216.92	\$250.02	\$398.59
Employee Plus Family/Employee Plus Same Gender Domestic Partner and Children*	\$138.46	\$191.54	\$244.62	\$297.69	\$344.79	\$567.29

^{*} Employees who are covering a spouse/same gender domestic partner under the PEHP will be required to verify access to health care coverage elsewhere. If you select this coverage category and your spouse/same gender domestic partner has access to health care coverage through his/her own employer, you will pay an additional \$46.15 per pay period if your spouse/same gender domestic partner remains on the PEHP. You will also pay the surcharge if you do not complete the verification process. Watch your mailbox for details.

MEDICARE AND PRESCRIPTION DRUG COVERAGE

If you or your dependents have Medicare or will become eligible for Medicare in the next 12 months, a federal law provides prescription drug coverage through Medicare Part D. For details, please see the Creditable Coverage Notice on page 40 of this brochure.

MEDICAL/PHARMACY ID CARD - ALL IN ONE!

If you enroll in the PEHP, you will receive one ID card that gives you medical and pharmacy contact information all in one place.

DENTAL BENEFITS

For dental health benefits, you choose between two plans and can start participating on the first of the month after your date of hire (or on the first of the month if you are hired on the first).

YOUR 2020 BIWEEKLY PAYROLL DEDUCTIONS FOR DENTAL

	CIGNA DENTAL	
COVERAGE CATEGORY	DHMO	DPPO
Employee Only	\$4.99	\$15.37
Employee plus Children	\$10.62	\$41.48
Employee plus Spouse/Same Gender Domestic Partner	\$9.67	\$29.58
Employee plus Family/Employee Plus Same Gender Domestic Partner and Children	\$13.88	\$51.39

Both plans cover preventive, basic, major and orthodontia (limited to dependent children under age 26 for the DPPO).

Dental Health Maintenance Organization (DHMO) provides services only through the DHMO network of dentists. For visits to your general or specialty dentist in the DHMO network, you pay a copay from the benefits schedule. The plan covers one cleaning every 6 months at no cost. You may receive an extra cleaning during each 6-month period for the following copays:

- For adults, pay \$50.
- For children, pay \$40.

There are no deductibles, no waiting period, no plan maximums and no claims to file. If you require dental services not provided by your DHMO network general dentist, you will be referred to a DHMO network specialty dentist.

Dental Preferred Provider Organization (DPPO) gives you the freedom to see any dentist but receive a greater benefit if you use a DPPO network provider. With this plan, you pay a \$50 deductible per person (maximum \$150 per family) before the plan begins covering basic and major services. The plan pays a percentage of reasonable and customary charges, depending on the type of service you receive. You can receive up to \$2,000 in benefits per participant each calendar year. Preventive services (including routine X-rays and cleanings every 6 months) are covered at 100%. The cost of preventive services does not count toward the annual maximum amount that the plan will cover. The chart below provides an overview of how the DPPO pays benefits.

HOW THE DPPO PAYS BENEFITS

DPPO FEATURE	PREVENTIVE	BASIC	MAJOR	ORTHODONTICS (for children under age 26)
Annual Deductible	\$0	\$50 per person \$150 per family	\$50 per person \$150 per family	\$0
Coinsurance • Plan Pays • You Pay	100%* 0%	80% 20%	50% 50%	50% 50%
Annual Maximum	Not included in annual maximum	\$2,000 per year per covered person	\$2,000 per year per covered person	\$2,000 lifetime maximum

^{*} Includes routine cleanings and X-rays.



TO COMPARE THE PLANS

See page 16 for a comparison chart to help you decide which dental plan will work best for you.

WHICH CIGNA DENTAL COVERAGE IS RIGHT FOR YOU?

You can learn more about the features and advantages of Cigna coverage by calling 1.800.Cigna24 (1.800.244.6224). Assistance is available 24/7/365.

Call today for:

- Information on specific plans.
- Help finding participating dentists.
- Comparisons of all Cigna products and resources available to you.



FOR MORE INFORMATION

Dental information is on the Parkland Intranet. You may access a dental provider directory on Cigna's website. For information, contact Cigna Dental at 1.800.Cigna24 (1.800.244.6224). Assistance is available 24/7/365.

FIND A NETWORK DENTIST

To see if your current dentist is in Cigna's network or to find a network dentist:

- Go to Cigna.com.
- Click "Find a Doctor, Dentist or Facility."
- Under "How are you covered," click "Employer or School." Then, "Find a Doctor, Dentist or Facility in <Enter Address, City or Zip>."

WHICH PLAN IS BEST FOR YOU

To help you decide, refer to the comparison chart below.

	Bullo	DDDG
	DHMO	DPPO
Choice of dentist	Choose a DHMO network general dentist for each family member. See a DHMO network specialty dentist with a referral from your general dentist.	Maximize your benefits through discounts on covered and non-covered services by using a DPPO network dentist. Use any dentist, including specialists. If your dentist is not from the DPPO network, benefits will be based on reasonable and customary (R&C) charges. You will pay 100% of the amounts greater than R&C charges.
Orthodontia (braces)	For adults and children	For children only (under age 26)
Waiting periods	None	None
Annual deductibles	No deductibles	\$50 per person (maximum of \$150 per family) for basic and major services
What you pay	For covered services, a specific copay amount from the copayment schedule	A deductible and a percent of charges (up to a maximum covered expenses). See How the DPPO Pays Benefits on page 15.
Benefit maximums	No annual or lifetime maximums	\$2,000 annual maximum for basic and major services (preventive care X-rays and cleanings are covered at 100% and do not count toward the annual maximum.) \$2,000 lifetime maximum for orthodontia (for dependent children under age 26)
Claims and payment procedures	For DHMO providers • You file no claims • You pay a copay from the benefits schedule when services are performed. The schedule is on the Parkland Intranet.	For DPPO network providers • Your dentist files claims • You pay discounted rates For non-network providers • Unless required by your provider, no need to pay up front. Receive services from out-of-network providers and pay the provider after your dentist submits expenses to Cigna.

ADDITIONAL DENTAL SERVICES

- **Dental Oral Health Integration Program**®. This enhanced dental coverage —available at no additional charge helps patients with medical conditions such as diabetes, heart disease, stroke, maternity, head and neck cancer radiation, organ transplants and chronic kidney disease. If you have any of these conditions, enroll before receiving services for certain treatments to receive 100% reimbursement (subject to annual benefit maximums for DPPO plans).
- Cigna Health Rewards®. Enjoy discounts on health-related products.

VISION CARE BENEFITS

For vision benefits, you can start participating on the first of the month after your date of hire (or on the first if your date of hire is the first). The vision plan provides benefits for routine eye care, including comprehensive eye exams, frames and lenses, and contact lenses. When you want vision care, you may choose to see a:

Network provider. This provider will contact the network on your behalf for authorization of benefits. There are no claims to file. You pay the copay or allowance for the exam and materials. The plan pays the balance for covered benefits.

Non-network provider. Before receiving services, you must obtain an authorization number from the vision care provider. After receiving services, you pay all charges at the time of your appointment. Then, submit your original itemized receipt along with your authorization number to the vision care provider for reimbursement as shown in the chart.



VISION BENEFITS PAID BASED ON PROVIDER

SERVICE	IF YOU USE A NETWORK PROVIDER, YOU PAY	IF YOU USE A NON-NETWORK PROVIDER, YOU PAY
Eye Exams (every 12 months)OphthalmologistOptometrist	\$10 copay \$10 copay	Up to \$42 Up to \$37
Eyeglasses (every 12 months)* • Single • Bifocal • Trifocal • Lenticular	\$10 copay (per pair) \$10 copay (per pair) \$10 copay (per pair) \$10 copay (per pair)	Up to \$32 (per pair) Up to \$46 (per pair) Up to \$61 (per pair) Up to \$84 (per pair)
Frames (every 12 months)*	\$10 copay on frames up to \$150	Up to \$48
Contact Lenses (in lieu of eyeglasses and frames)* • Medically necessary • Elective	No copay. Plan pays 100%. Any charges above \$130 allowance for contact and \$35 fitting exams	\$210 allowance Up to \$100

^{*} Once in a 12-month period, you may receive benefits for eyeglasses/frames or contact lenses, but not both in the same year.

YOUR 2020 BIWEEKLY PAYROLL DEDUCTIONS FOR VISION

COVERAGE CATEGORY	VISION
Employee Only	\$3.51
Employee plus Children	\$5.67
Employee plus Spouse/Same Gender Domestic Partner	\$7.53
Employee plus Family/Employee plus Same Gender Domestic Partner and Children	\$10.33



NAMING A BENEFICIARY

Your beneficiary is the person(s) who will receive your benefit in the event of your death. When you name your beneficiary, you will allocate the percentage of the benefit that each beneficiary should receive.

- For Basic Life, go online to MyParkland to name your beneficiary (see page 8). Coverage will begin after 6 months of employment.
- For Supplemental Life and AD&D, go online to MyParkland to name your beneficiary and to enroll (see page 8). You must enroll within 30 days of your hire date, change in employment status or life event. Coverage will begin after 30 days of employment.

Life Insurance

Parkland offers two types of life insurance coverage – Basic and Supplemental.

BASIC LIFE INSURANCE

After 6 months of service, Parkland pays the full cost to provide you with Basic Life Insurance. Minimum benefit is \$20,000; maximum benefit is \$1 million.

Full-Time Employees – Benefit is equal to 1½ times annual salary.

Part-Time-with-Benefits Employees – Benefit is equal to ½ times your annual salary.

SUPPLEMENTAL LIFE INSURANCE

If you want additional life insurance, Parkland offers Supplemental Life Insurance after 30 days of service. You pay the full cost on an after-tax basis. You may choose the following coverage amounts for yourself and eliqible dependents:

For You* — Up to 5½ times annual salary (up to a combined maximum of \$2 million for Basic and Supplemental).

For Your Spouse/Domestic Partner* – Up to the lesser of \$100,000 or 100% of your coverage. For Your Dependent Children – \$5,000, \$10,000, \$15,000 or \$20,000 per child.

As a new hire, evidence of insurability is required on coverage amounts over three times salary for you and more than \$50,000 for your spouse/domestic partner. Unless otherwise announced during open enrollment, you will need to provide evidence of insurability in order to increase your coverage after your initial enrollment. If needed, an evidence of insurability form will be mailed to your home.

A copy of the certificate of coverage is posted on the Parkland Intranet at **phhs.sharepoint.com** under Department/Office of Talent Management/Benefits>SPD Benefits Overview. Print a copy of this certificate and keep it with your important family records.

Eligibility guidelines and coverage provisions for Supplemental Life Insurance are outlined in the Summary Plan Description. Rate information and a Summary Plan Description are available online at **MyParkland**.

2020 SUPPLEMENTAL LIFE INSURANCE BIWEEKLY RATES

FOR YOU AND YOUR SPOUSE/SAME GENDER DOMESTIC PARTNER				
Age Range	Biweekly You	Rate / \$1,000 Your Spouse		
Age less than 25	\$0.013	\$0.023		
Ages 25-29	\$0.016	\$0.028		
Ages 30-34	\$0.021	\$0.037		
Ages 35-39	\$0.023	\$0.042		
Ages 40-44	\$0.026	\$0.046		
Ages 45-49	\$0.042	\$0.069		
Ages 50-54	\$0.062	\$0.106		
Ages 55-59	\$0.114	\$0.198		
Ages 60-64	\$0.176	\$0.305		
Ages 65-69	\$0.339	\$0.586		
Ages 70+	\$0.551	\$0.951		

FOR YOUR CHILD(REN) UP TO AGE 26				
Coverage Amount	Biweekly Rate			
\$5,000	\$0.16			
\$10,000	\$0.32			
\$15,000	\$0.48			
\$20,000	\$0.65			

IF YOU LEAVE PARKLAND

If you leave Parkland, you may continue your coverage under an individual policy with the same benefits and provisions as under your group policy. Payment of premiums will change from payroll deduction to having your premiums billed directly to you.

^{*} Note: your coverage amount reduces to 65% at age 65 and to 50% at age 70.

ACCIDENTAL DEATH & DISMEMBERMENT (AD&D) INSURANCE

If you want additional protection above and beyond the life insurance coverage, you can buy accidental death & dismemberment (AD&D) insurance. You pay the full cost of this benefit with after-tax payroll deductions. Available to full-time and part-time-with-benefits employees after 30 days of service, this coverage pays a benefit if you die or are injured in an accident. You can buy two levels of coverage:

- Employee only
- Employee plus family coverage

Either plan will cover you from \$10,000 to \$500,000 (in \$10,000 increments). If you choose to cover your family, the amount of coverage on your spouse/domestic partner or children will be a percentage of your coverage as shown in the chart below:

FAMILY MEMBER	SPOUSE/DOMESTIC PARTNER	CHILD(REN)
Spouse/domestic partner only	60% of your coverage	N/A
Child(ren) only (up to age 25)	N/A	20% of your coverage up to \$50,000
Spouse/domestic partner plus child(ren)	50% of your coverage	15% of your coverage up to \$50,000

YOUR 2020 BIWEEKLY PAYROLL DEDUCTIONS FOR AD&D

COVERAGE AMOUNT*	EMPLOYEE ONLY	EMPLOYEE + FAMILY**
\$10,000	\$0.09	\$0.10
\$20,000	\$0.18	\$0.20
\$30,000	\$0.26	\$0.30
\$40,000	\$0.35	\$0.41
\$50,000	\$0.44	\$0.51
\$60,000	\$0.53	\$0.61
\$70,000	\$0.61	\$0.71
\$80,000	\$0.70	\$0.81
\$90,000	\$0.79	\$0.91
\$100,000	\$0.88	\$1.02
\$150,000	\$1.32	\$1.52
\$200,000	\$1.76	\$2.03
\$250,000	\$2.20	\$2.54
\$300,000	\$2.63	\$3.05
\$350,000	\$3.07	\$3.55
\$400,000	\$3.51	\$4.06
\$450,000	\$3.95	\$4.57
\$500,000	\$4.39	\$5.08

WHAT THE AD&D PLAN PAYS

FOR LOSS OF	BENEFIT
 Both hands or both feet Sight of both eyes One hand and one foot One hand and the sight of one eye One foot and the sight of one eye Speech and hearing in both ears 	100%
One hand or one footSight of one eyeSpeech or hearing in both ears	50%
Thumb and index finger of same hand	25%

Please Note: The amount of the benefit depends upon the extent of your injury. If you die in an accident, the full coverage amount is payable. The chart above shows what the plan pays for various injuries. For more details on this benefit, go to the Parkland Intranet (phhs.sharepoint.com).

- * You may buy voluntary AD&D coverage from \$10,000 to \$500,000 (in \$10,000 increments). Your coverage amount cannot be larger than 10 times your base pay. Starting with \$100,000 of coverage, the chart provides a sampling of rates for various amounts. Rates for every coverage amount are available on the Parkland Intranet and MyParkland.
- ** Employee and Family rates apply to employee, spouse/same gender domestic partner and children (up to age 25).



NAMING A BENEFICIARY

See page 18 for steps on naming a beneficiary to receive your AD&D benefit.



HOW TO ENROLL

Log on to MyParkland to determine your cost for the additional 10% benefit in the Buy-Up Plan, the shorter waiting period in the Buy-Down Plan, or the Combined Plan with both the additional 10% benefit and the shorter waiting period. You may enroll online at MyParkland in one or both of the upgrade plans.

Disability Benefits

The Parkland disability plans offer income protection and security for you and your family if an extended illness or injury keeps you from working. Parkland provides the Core Disability Plan that will pay 50% of your biweekly earnings after you are unable to work for 42 consecutive days due to a covered illness or injury. You may:

Increase your disability benefit to 60% of pay by electing the Buy-Up Plan.

Decrease your waiting period to 14 days by electing the Buy-Down Plan.

With these upgrades, you pay the difference in cost between the Core Plan benefit and waiting period, and the additional benefit amount and shorter waiting period. Earnings for purposes of the disability plans are your base rate of pay, excluding overtime, bonuses or other compensation.

DISABILITY PLAN	WAITING PERIOD	BENEFIT AMOUNT
Core Plan	42 days (paid for by Parkland)	50% of pay (paid for by Parkland)
Buy-Up Plan to increase benefit amount	42 days (paid for by Parkland)	$\frac{+ 10\%}{60}$ of pay (paid for by you) = 60% of pay (total benefit)
Buy-Down Plan to decrease waiting period	14 days (paid for by you)	50% of pay (paid for by Parkland)
Combined Plan to decrease waiting period and increase benefit amount	14 days (paid for by you)	+ 10% of pay (paid for by you) = 60% of pay (total benefit)

The plan document for the Parkland disability plans lists applicable exclusions to the plans. To ensure eligibility for benefits under these plans, please review the Parkland disability plan document located on the Parkland Benefits intranet site.

PAID TIME OFF

Parkland provides eligible employees with paid time off (PTO) that can be used for vacations, illnesses (both their own and their families) and other personal business.

You receive these hours according to the hours you work each biweekly pay period. You start accruing hours on your first day of employment. Accrued PTO will not be available until the beginning of the first full pay period after you complete 90 days of continuous employment.

You earn PTO for every hour you work using an hourly accrual rate based on your years of seniority and employment status. For every hour you work, up to a maximum of 80 hours per pay period, you accrue PTO as shown in the charts below. The charts show the maximum number of hours you may earn for each biweekly pay period and annually.

You may earn up to 1½ times your annual maximum accrual of PTO. Once you earn the maximum accrual, you will not earn more PTO until you use some of your accrued time. Accrued PTO is paid out at termination only.

MAXIMUM PTO HOURS E	ARNED EACH BI	WEEKLY PA	Y PERIOD B	ASED ON YE	ARS OF SEN	IIORITY
Employment Status	Less than 2	2 to 4	5 to 9	10 to 14	15 to 19	20 or more
Full-time and part-time with benefits (PTO hours)	4.62	5.54	6.77	7.38	8.00	8.31
Weekend option (PTO hours)	2.71	3.14	3.88	4.18	4.49	4.74

MAXIMUM HOURS EARNED EACH YEAR BASED ON YEARS OF SENIORITY						
Employment Status	Less than 2	2 to 4	5 to 9	10 to 14	15 to 19	20 or more
(A + B = C)						
(A) Full-time (PTO hours)*	120	144	176	192	208	216
(B) Full-time (holiday hours)*	80	80	80	80	80	80
(C) Full-time total maximum PTO & holiday hours	200	224	256	272	288	296
Weekend option (PTO hours)	70	82	101	109	117	123

^{*}Part-time with benefits employees are eligible to earn up to the same maximum PTO hours as full-time employees as shown in the chart above along with up to 40 holiday hours. For more information, visit the OTM Service Portal under **2020 PTO and Holiday Updates**.

VOLUNTARY PAID TIME OFF DONATION PROGRAM

Parkland allows you to donate eligible Paid Time Off (PTO) hours to a PTO donation bank for fellow Parkland employees who are in need of additional PTO time due to an extended absence related to a serious medical condition. The donation program is available if the employee or a family member is suffering from an extended and continuing illness and, as a result, misses work. Employees can avoid the hardship of lost income by using leave hours donated by others.

To donate time, go to **PTO Donation** in **MyParkland** on the **PeopleSoft** system under My Parkland > Benefits > Share PTO. You may donate time if you have at least 120 PTO hours remaining after your donation. Your donated time will be deposited into a central PTO bank.

To request to receive donated time, submit a **Request for Donated PTO** to the HR Data Management department. Please visit the OTM Service Portal at **parkland.service-now.com/otm** for details.

For more information, review the Human Resource Procedure Manual 2000-700.



SELLING PAID TIME OFF

You are eligible to sell up to 40 hours of PTO during open enrollment. Parkland will pay 100% of your hourly base pay rate for each hour that you sell. In accordance with federal law, you will sell PTO in the year prior to its accrual.

PARKLAND HOLIDAYS

Parkland observes the following holidays:

- New Year's Day
- Martin Luther King Day
- Memorial Day
- July 4th
- Labor Day
- Thanksgiving
- The day after Thanksgiving
- Christmas Day
- Two floating holidays (one loads as of January 1 and one as of July 1. You must use floating holidays before the end of each year.)

Employees in areas that are open on holidays can use their holiday hours up to 365 days after the scheduled holiday. Employees in areas that are closed on holidays will use holiday hours on the designated holidays.



USE IT OR LOSE IT

All monies set aside in these accounts must be used by the appropriate time period, or forfeited.

HEALTH CARE EXPENSES FOR DOMESTIC PARTNERS

Can you use the Health Care Spending Account to pay the qualifying medical expenses of domestic partners?

No, federal law regulations do not allow the use of flexible spending accounts to pay for a domestic partner's qualifying medical expenses on a before-tax basis unless the domestic partner qualifies under the Internal Revenue Code as a tax dependent at the time the expense was incurred.

Flexible Spending Accounts

With flexible spending accounts (FSAs), you can set aside before-tax dollars through payroll deductions to cover certain types of health care and dependent care expenses. There are two types of flexible spending accounts:

Health Care Spending Account. Reimburses you for eligible medical, dental, vision and hearing expenses not paid by another health care plan. To request reimbursement of an eligible health care expense, you will use the plan's FSA debit card at the time of purchase, or submit your receipt and claim form to the FSA administrator. See page 25 for details.

Dependent Care Spending Account. Reimburses you for eligible dependent care expenses (such as child or adult day care) incurred while you and your spouse work. Your eligible expenses must be for dependents who:

- Are under age 13, or of any age if he or she is physically or mentally incapable of self-care,
- Can be claimed on your federal income tax return and
- Reside in your home for at least eight hours a day.

To request reimbursement of an eligible dependent care expense, you will submit your receipt and claim form to PayFlex.

GENERAL INFORMATION ABOUT BOTH ACCOUNTS

Federal income tax rules and plan provisions govern how the flexible spending accounts work. Here are some things to remember.

Your annual elections will cover the time period from January 1 through March 15 of the following
year as shown in the chart below. If you are a new hire, your election will start 90 days
after your date of hire. For both accounts, you may continue to incur expenses
through March 15 of the following year. You may be reimbursed only for expenses that you
incur once you become eligible to participate.

FLEXIBLE SPENDING ACCOUNT	INCUR EXPENSE BY	REQUEST REIMBURSEMENT BY
2020 Health Care Spending Account	March 15, 2021	March 31, 2021
2020 Dependent Care Spending Account	March 15, 2021	March 31, 2021

 Once you elect to participate, you may not change your election or stop participation during the time period unless you have a change in status as defined by the plan. You must enroll online through MyParkland within 30 days of the event. A list of life status changes is shown on page 6 of this brochure.

TAX DEDUCTIONS VS. THE ACCOUNTS

It's up to you to determine whether taking tax deductions on your federal income tax return is more beneficial than using the flexible spending accounts. Some points to consider:

Only health care expenses that exceed 7.5% of your adjusted gross income can be deducted from your income taxes, according to the IRS.

For work-related dependent care expenses, take a look at the tax credit vs. the spending account. The tax credit amount is determined by applying a percentage to your total dependent care expenses. Based on current tax structure, generally the tax credit is more beneficial than a dependent care spending account if your family income is under \$24,000.

FLEXIBLE SPENDING ACCOUNTS

OVERVIEW OF HOW THE FLEXIBLE SPENDING ACCOUNTS WORK

PLAN FEATURE	HEALTH CARE SPENDING ACCOUNT	DEPENDENT CARE SPENDING ACCOUNT
Amount you can set aside each year	\$0 to \$2,700 per year	\$0 to \$4,000 per year
Special Incentive	Does not apply	Parkland will contribute 25% of your election each pay period (up to \$1,000 per year)
Examples of expenses that can be reimbursed*	 Copays, deductibles and coinsurance for medical, dental, pharmacy and vision plans 	While you and your spouse are working: • Nursery school, day care centers,
	• Over-the-counter medications	day camp and baby-sitting
	(with a prescription) used to treat an illness or injury such as aspirins, antacids, allergy and	 Before-school or after-school care for children under age 13
	sinus medicines, pain relievers and cold medicines	 Back-up care for children under age 13
	 Weight loss programs prescribed by your doctor to treat a specific medical condition 	 Nurse or caregiver for an elderly relative who qualifies as a dependent
	• Stop smoking programs prescribed by your doctor to improve your health	
Example of expenses that cannot be reimbursed*	 Health insurance premiums paid with before-tax dollars 	• Baby-sitting (if you or your spouse are not working)
	 Cosmetic surgery and procedures, unless there is a related disease or injury 	• Overnight camp, unless day care fees are broken out from camp fees
	 Over-the-counter medications without a prescription or those that benefit your health but do not actually treat an illness or injury such as vitamins, other nutritional aids or drugs to help you stop smoking 	
	•Weight loss program or health club dues to maintain your general health	
Maximum reimbursement	Up to the full amount of your annual contribution, less any amounts previously paid	Up to the amount of money available in your account at the time that you request reimbursement

^{*}A list of eligible and ineligible expenses is posted on **PayFlex.com**. You may also refer to IRS Publication 502, Medical and Dental Expenses, or IRS Publication 503, Child and Dependent Care Expenses, for additional information. These publications are available at **irs.gov**.

THE DEPENDENT CARE SUBSIDY: HOW IT WORKS

Parkland offers a special incentive to encourage you to contribute to the dependent care FSA.

The total maximum contribution that can be made on your behalf each year is \$5,000 per household. Of this total maximum contribution:

- The maximum you can contribute is \$4,000.
- The maximum Parkland can contribute is \$1,000.

Parkland's contribution is equal to 25% of the amount that you contribute. The chart on the next page gives examples of how the incentive works with different contribution amounts from Parkland and you.



THE TAX-FREE ADVANTAGE OF FLEXIBLE SPENDING ACCOUNTS

Looking for savings?
Consider participating in a flexible spending account.
You never pay taxes on the money contributed to these accounts. You set aside this money before taxes are deducted to pay for eligible health care or dependent care expenses that you would otherwise pay on an after-tax basis. In order to take advantage of these tax savings, you must follow IRS rules and regulations.

BUDGETING FOR YOUR HEALTH CARE SPENDING ACCOUNT

Use the budget worksheet at the bottom of this page to determine the amount you might consider contributing to your Health Care Spending Account. Budget carefully because any unused amounts must be forfeited. You may want to review your family's health care bills for the last several years and estimate your expected out-of-pocket expenses for you and your eligible dependents for the plan year (January 1 through March 15 of the following year). If you are a new hire, include only expenses for the current year that you expect to incur after 90 days of employment through March 15 of the following year. **Include only** those expenses that are not paid by health care coverage.

Go to **PayFlex.com** for additional worksheets to help you decide how much to contribute to the flexible spending accounts.



THE DEPENDENT CARE SUBSIDY BY THE NUMBERS

CONTRIBUTION SOURCE		EXAMPLES OF CO	ONTRIBUTION AM	OUNTS
You	\$4,000	\$2,800	\$800	\$400
Parkland	\$1,000	\$700	\$200	\$100
Total	\$5,000*	\$3,500	\$1,000	\$500

^{*} The total maximum contribution per year is \$5,000 (\$4,000 from you and \$1,000 from Parkland).

EXAMPLE: HOW A HEALTH CARE SPENDING ACCOUNT SAVES MONEY

John and Julie both earn \$40,000 a year. Let's assume that they both pay 15% in federal income taxes and are single with no dependents. Each pays \$2,000 a year out-of-pocket for medical expenses.

- Julie decides to pay these expenses from her Health Care Spending Account.
- John decides not to participate in the account and will pay medical expenses with after-tax dollars.

Take a look at their spendable income after paying these expenses.

	JULIE (with account)	JOHN (without account)
Annual pay	\$40,000	\$40,000
Before-tax contribution to Health Care Spending Account	-2,000	-0
Taxable pay (adjusted gross income)	\$38,000	\$40,000
Estimated federal income taxes (15%)	-5,700	-6,000
Estimated Medicare taxes (1.45%)	-551	-580
Take-home pay	\$31,749	\$33,420
After-tax medical expenses	-0	-2,000
REMAINING ANNUAL SPENDING INCOME	\$31,749	\$31,420

Tax Savings: Julie has \$329 more than John in spendable income at the end of the year after paying her medical expenses through reimbursements from her Health Care Spending Account.

HOW MUCH SHOULD I CONTRIBUTE TO THE HEALTH CARE SPENDING ACCOUNT?

HEALTH CARE EXPENSES BUDGET	WORKSHEET
 Medical deductibles and copays Medical coinsurance Prescription drug copays Over-the-counter medications used to treat an illness or injury Dental deductibles Dental coinsurance Vision care (including eye exams, glasses and contact lenses not paid by any vision or medical plan) Hearing exams and aids Other health care expenses 	\$ \$ \$ \$ \$ \$ \$
ANNUAL TOTAL	\$

FLEXIBLE SPENDING ACCOUNTS

REIMBURSEMENT OF OVER-THE-COUNTER DRUGS FROM A HEALTH CARE SPENDING ACCOUNT

Due to federal health care reform, some over-the-counter (OTC) medications do not qualify for reimbursement from your Health Care Spending Account unless you have a prescription.

Prescription Required: You cannot use your health care debit card for these purchases. Here are some examples of over-the-counter drugs and medicines that will require a prescription:

• Acne medicine, allergy medicine, cough/cold/flu medicines, eye drops, indigestion medicine, laxatives, nasal sprays/drops, ointment for cuts, burns and rashes, and pain relievers.

If you do not have a prescription for an over-the-counter drug requiring a prescription, this purchase will be considered ineligible and will not be reimbursed. If you use a health care debit card to pay for these items, the transaction will be denied at the point-of-sale. You will need to submit a claim along with **supporting receipt and prescription** to PayFlex to be reimbursed for these expenses.

No prescription required: You can purchase **over-the-counter** items not requiring a prescription with your health care debit card. Here are some examples of over-the-counter items that will not require a prescription.

• Bandaids, birth control, braces and supports, contact lens solution and supplies, elastic bandages and wraps, first aid supplies and reading glasses.

For a complete list of items that are eligible for reimbursement or accepted by the FSA debit card, please contact PayFlex, the FSA administrator.

HOW TO GET REIMBURSED FROM A FLEXIBLE SPENDING ACCOUNT (FSA)

For eligible dependent care expenses, you submit your receipts and/or claim form with the dependent care provider's certification to the FSA administrator to obtain reimbursement. For eligible health care expenses, you have two ways to request reimbursement based on where you make your purchase — through the plan's FSA debit card and an FSA reimbursement form.

1. Use the plan's FSA debit card to pay for qualified health care expenses only from places like your doctors' offices, dental offices, hospitals, health care clinics and pharmacies (like Walgreens, CVS or the Parkland pharmacies). You will not have to substantiate your purchases at many stores (such as Walmart, Target, CVS, etc.) and may not have to supply receipts. However, it's a good idea to save your receipts just in case! You will have the option of ordering a card from the FSA administrator for your spouse or dependent child online or on the phone.

Note: You may not use your health care debit card to buy over-the-counter drugs and medicines that require a prescription for reimbursement.

- 2. Incur and pay the eligible expense; file an FSA reimbursement form. For the Health Care Spending Account, you must file a claim with any other existing health plan coverage before you submit a reimbursement claim. Then, complete the FSA reimbursement form at PayFlex.com and attach any required documentation. You may choose to be reimbursed by check or direct deposit. To receive your reimbursement faster through direct deposit, log on to PayFlex.com and submit your banking information.
 - For the Dependent Care Spending Account, you must include the provider's Social Security number or tax identification number so that the reimbursed amount can be reported to the IRS.
 - For the Health Care Spending Account, attach copies of itemized bills or an Explanation of Benefits (EOB). For over-the-counter (OTC) medications used to treat an illness or injury, you must submit a prescription from a licensed physician and a receipt showing what medication you purchased, the date of purchase and the amount paid.

You can save yourself a stamp and reduce handling costs by faxing your claim form (for reimbursement) or substantiation form (to document a purchase) to the number shown on the form. Reimbursement checks are prepared daily.



QUESTIONS?

For more information, contact PayFlex, the FSA administrator, at **PayFlex.com** or 1.800.284.4885.

Through the website, you can view your account balances, upload claim forms and other documents such as receipts, and manage your FSA debit card.



VESTING

Vesting means ownership. You become 100% vested in the Retirement Income Plan benefit when you complete 5 years of full-time service. Once you are vested, you are entitled to a benefit. You may receive your benefit as early as age 55. If you leave Parkland with less than 5 years of service (7 years of service for House Staff), the contributions that you made will be returned to you. You will receive a package that explains your options.

TO NAME YOUR BENEFICIARY

You name your beneficiary for the Retirement Income Plan at MyParkland/ Benefits/Dependents and Beneficiaries. You name your beneficiary for the Part-Time and Supplemental Retirement Plan at MillimanBenefits.com. You may also contact the Milliman Benefits Service Center at 1.800.995,2608.

Retirement Benefits

As an employee of Parkland, you may plan and save for the future through different retirement benefit plans based upon your employment classification.

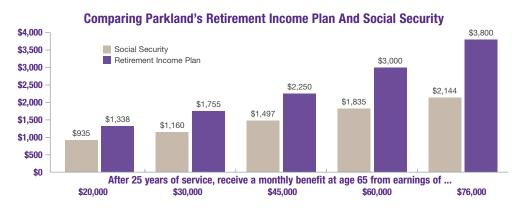
RETIREMENT BENEFITS PLAN	FULL-TIME EMPLOYEES	PART-TIME EMPLOYEES
Retirement Income Plan	Yes	No
Part-Time Mandatory Contributions	No	Yes
Supplemental Retirement Plan	Yes	Yes

Retirement Income Plan (For Full-Time Employees)

This Pension Plan, which is intended as a replacement for Social Security, offers a monthly vested benefit at retirement. You are automatically enrolled on your hire date. You and Parkland share in the cost. Instead of paying into Social Security, you contribute 6.2% of regular pay to the plan. Parkland contributes the additional amounts required to provide your vested benefit. The benefit formula is typically based on your years of service and average monthly earnings during the highest five out of the last 10 calendar years you work at Parkland as a full-time employee.

AN EXAMPLE: 40-YEAR-OLD EMPLOYEE WHO WORKS 25 YEARS AT PARKLAND

To see how the Parkland Retirement Income Plan compares to Social Security, we estimated monthly benefits for a full-time employee who begins a career with Parkland at age 40 in the year 2020 and works full-time for 25 years at Parkland, retiring at age 65. The chart shows the value of benefits in today's dollars.



Part-Time Mandatory Contributions

(For Part-Time Employees)

On the first day of employment, part-time employees automatically start contributing 7.5% of total pay on a before-tax basis as part-time mandatory contributions. You make these mandatory contributions instead of contributing to Social Security. This amount is automatically contributed to your part-time mandatory contributions account within the Supplemental Retirement Plan (explained on page 27).

Parkland does not match your part-time mandatory contributions. For part-time-with-benefits employees, Parkland will match up to 6% of contributions to the Supplemental Retirement Plan saved above the mandatory 7.5% contribution (based on 40 hours a pay period).

For mandatory contributions and other contributions to the Supplemental Retirement Plan, pay is based on 40 hours a pay period and includes your before-tax contributions to the Supplemental Retirement Plan. You may choose to contribute additional amounts to the Supplemental Retirement Plan, subject to IRS limits described in the next section.

RETIREMENT BENEFITS

Supplemental Retirement Plan

(For Full-Time and Part-Time Employees)

By participating in the Supplemental Retirement Plan, you can:

- Save on a before-tax basis and lower your current taxable income. Pay no taxes on this money or the earnings until you withdraw your account.
- Contribute on a Roth after-tax or after-tax basis for additional retirement savings.
- Receive Parkland matching contributions after one year of service (not available to part-time employees without benefits).
- Take advantage of a variety of investment choices.



Save from 1% to 75% of your pay on a combined before-tax, Roth after-tax or after-tax basis through payroll deductions. Before-tax and Roth after-tax contributions are subject to applicable IRS limits. These limits are double those in most traditional savings plans because the Supplemental Retirement Plan includes before-tax 403(b) and 457 contributions, which are available only to governmental entities. Pay does not include bonuses, overtime pay, severance pay and differential.

- Before-Tax Contributions are deducted from your paycheck before federal income taxes are
 withheld. The 403(b) and 457 contributions make up your before-tax contributions to the
 Supplemental Retirement Plan. These accounts are tracked separately because there are some
 differences between them.
- **Roth After-Tax Contributions** are deducted from your pay after federal income taxes are withheld. Investment earnings on the Roth after-tax contributions are never taxed, not even upon distribution, as long as you withdraw this money as a qualified distribution after:
 - You reach age 59½ and
 - Your first Roth after-tax contribution has been in the plan for at least five years.
- **After-Tax Contributions** are deducted from your paycheck after taxes are withheld.
- **Catch-Up Contributions** are additional before-tax and Roth after-tax savings opportunities if you are age 50 or older by the end of a calendar year.

The chart below shows the maximum amount you can save on a before-tax and Roth after-tax basis in Parkland's Supplemental Retirement Plan and compares these amounts with the savings limits of most other savings plans. These limits are not plan-specific. If you contributed to another employer's plan on a before-tax or Roth after-tax basis during the year, consider those contributions when deciding how much to contribute to the Parkland plan.

	MAXIMUM A	NNUAL BEFORE-TAX AND	ROTH AFTER-TAX CO	NTRIBUTIONS*
Year	MOST OTHER : Under Age 50	SAVINGS PLANS Age 50 and Over	SUPPLEMENTAL I Under Age 50	RETIREMENT PLAN Age 50 and Over
2020	\$19,500	\$26,000	\$39,000	\$52,000

^{*} Your contributions may be before-tax, Roth after-tax or a combination of the two. These limits include contributions made to another employer's plan during the year.

To determine how much you want to save, review the **Retirement Benefits Program** newsletter on the Parkland Intranet. Then, log on to **MillimanBenefits.com** or call the Milliman Benefits Service Center at 1.800.995.2608 to elect your contribution savings percentage or a specific dollar amount. You can also enroll via the mobile app, Milliman Mobile Benefits.



HOW TO ENROLL IN THE SUPPLEMENTAL RETIREMENT PLAN

You may join the plan immediately upon hire. To enroll, review the **Retirement Benefits Program** newsletter on the Parkland Intranet. Then, either log on to MillimanBenefits.com and follow the prompts or call 1.800.995.2608 to make your contribution and investment elections, and to name your beneficiary for the Supplemental Retirement Plan. You can also enroll using the mobile app. Milliman Mobile Benefits.



PLAN OFFERS OPTIONS TO HELP YOU INVEST

You can invest your account in investment options with different risk and return characteristics. You also have the option to invest in an age-based Target Date Retirement Fund. If you do not make an election, your account will be invested in the Target Date Retirement Fund that is closest to the year in which you reach age 65 (retirement age as defined by the Supplemental Retirement Plan). The **Retirement Benefits Program** newsletter on the Parkland Intranet offers more information on investing your account.

HOW TO MAXIMIZE YOUR ANNUAL CONTRIBUTIONS

Once you decide how much you want to contribute, your before-tax and Roth after-tax contributions are allocated first to your 403(b) account. If you reach the IRS maximum for the 403(b) account, additional before-tax and Roth after-tax contributions will automatically convert to 457 contributions. When you reach the combined before-tax and/or Roth after-tax limit for 403(b) and 457 contributions, your contributions will automatically convert to 403(b) after-tax contributions in order to continue contributing to the plan and to receive the applicable match. If you want your contributions to stop rather than converting to 403(b) after-tax contributions, call Milliman at 1.800.995.2608 and let a representative know that you do not want to start making 403(b) after-tax contributions. Unless you make a new election before the first pay period of the new year, your before-tax and/or Roth after-tax 403(b) elections will continue for the following calendar year.

PARKLAND MATCHING CONTRIBUTIONS

(For Full-Time and Part-Time-With-Benefits Employees)

After one year of service, Parkland matches your contributions \$1 for \$1, up to 6% of your pay. Parkland matches a combination of your before-tax, Roth after-tax or after-tax contributions, up to 6% of pay.

ROLLOVER CONTRIBUTIONS

If you have a balance in a qualified plan such as a 401(k) or another 403(b) with a previous employer, you can roll over that money immediately and take advantage of the loan and withdrawal options offered by the plan. You can also roll over deductible Individual Retirement Accounts (IRAs).

VESTING OF PARKLAND MATCHING CONTRIBUTIONS

You own (meaning you are 100% vested in) your contributions (before-tax, Roth after-tax, after-tax, rollover and part-time mandatory contributions) immediately. You gradually become vested in the Parkland matching contributions each year as shown in the vesting chart below.

YEARS OF VESTING SERVICE YOU COMPLETE	VESTED PERCENTAGE
Less than 2	0%
2	20%
3	40%
4	60%
5	80%
6 or more	100%

Regardless of your service, you become 100% vested in the matching contributions and associated earnings upon total or permanent disability, death while employed or retirement on or after your normal retirement date (age 65).

RETIREMENT BENEFITS

LOANS

Using **MillimanBenefits.com** or the Milliman Benefits Service Center at 1.800.995.2608, you may request a loan. You may have only one outstanding loan at a time. The interest rate is prime plus 1%. Your loan will be taken from your before-tax 403(b), Roth after-tax and rollover accounts with your Roth after-tax account being accessed last. You may not take a loan from your before-tax 457, after-tax and part-time mandatory contributions. You may borrow:

- A minimum of \$1,000 and
- Up to the lesser of one-half of your account balance or \$50,000, reduced by your highest outstanding loan balance during the last 12 months.

If you leave Parkland and do not repay the loan within the required time period, you will have to pay taxes on the outstanding loan balance.

IN-SERVICE WITHDRAWALS

From **MillimanBenefits.com** or the Milliman Benefits Service Center at 1.800.995.2608, you may request a withdrawal from your Supplemental Retirement Plan accounts while you are still employed at Parkland. Part-time mandatory contributions are not eligible for in-service withdrawal. You may:

- Withdraw from your after-tax or rollover accounts at any time.
- Request a full or partial withdrawal of your account balance after age 59½ if you are 100% vested in the Parkland match.
- Apply for a financial hardship withdrawal from all or part of your before-tax 403(b) and Roth after-tax 403(b) contributions made to the plan and the vested portion of Parkland's matching contributions.
- Apply for an unforeseeable emergency withdrawal from your before-tax 457 and Roth after-tax 457
 contributions if you or your dependents incur a severe financial hardship. An unforeseeable emergency
 must cause a hardship that cannot be relieved through reimbursement or compensation by insurance,
 liquidation of your assets (unless such liquidation would cause you severe financial hardship), or
 discontinuation of all before-tax 457 contributions to the Supplemental Retirement Plan. Payment of
 college expenses and purchase of a home do not qualify as an unforeseeable emergency.

If you do not roll over a withdrawal to an IRA or to another eligible retirement plan, the taxable portion of the withdrawal becomes ordinary income to you for the year in which you receive the distribution. In-service withdrawals that are not financial hardship withdrawals are subject to 20% mandatory withholding. If you have not reached age 59½, the withdrawal may also be subject to an additional 10% nondeductible early distribution penalty tax. Withdrawals from your before-tax 457 contributions account are generally not subject to the additional 10% early distribution penalty tax. However, special rules apply to Roth after-tax monies. Consult your professional tax adviser for details.

QUARTERLY STATEMENTS ARE ONLINE

You will receive your Supplemental Retirement Plan statements online about 3 weeks after the end of each quarter. To receive an email reminder when your electronic statement is available, enter your email address in the Personal Information section found under the Profile icon at the top right of the screen at **MillimanBenefits.com**. You may print your online statement at any time. You may also change from electronic to paper statements via the U.S. mail at any time. To do so, go to the Profile icon at the top right of the screen; then, choose the Personal Information option.



WHEN YOU LEAVE PARKLAND

When you stop working at Parkland, you may leave your money in the Supplemental Retirement Plan or you may request a lump-sum payment of your account. To request your lump-sum payment, please contact Milliman at 1.800.995.2608. Starting at age 70½, you must start taking minimum distributions from your account.

You may log on to
MillimanBenefits.com
or contact the Milliman
Benefits Service Center at
1.800.995.2608 up to 180 days
prior to your retirement to set
up distribution of your monthly
benefit from the Retirement
Income Plan.

2020 VOLUNTARY BENEFITS

Aflac Coverages Add Extra Layer of Protection

When accidents or illnesses occur, you may want an extra layer of protection for you and your family. Aflac, the largest provider of supplemental insurance in the United States, designed our new critical illness insurance, accident insurance and hospital indemnity plans to do just that. You may enroll as a new hire, during open enrollment or due to a change in family status. You purchase these coverages with after-tax payroll deductions, making benefits paid tax-free.



CRITICAL ILLNESS INSURANCE

Let Aflac take care of your expenses while you take care of yourself! The Aflac critical illness insurance plan pays a cash benefit directly to you if you are diagnosed with a covered critical illness, such as a heart attack or stroke. You can use your cash benefit to help pay bills related to treatment or to help with everyday living expenses, giving you the freedom to focus on recuperation. You may continue this coverage in the event you stop working at Parkland.

- You can purchase coverage for yourself (\$10,000 or \$20,000) and your spouse/same gender domestic partner (one-half of your benefit so \$5,000 or \$10,000).
- If your dependent child (up to age 26) is diagnosed with a covered condition, your eligible child can receive 50% of your elected amount of coverage at no cost. You will need to file a claim with Aflac in order to receive the cash benefit.
- The plan also will pay a wellness benefit each year to you and your covered spouse
 for one health screening, such as a physical exam, mammogram, colonoscopy or Pap
 smear, as shown in the chart below. The wellness benefit is not available to children.

COVERAGE	COVERAGE AMOUNT	T/WELLNESS BENEFIT
For You	\$10,000/\$50	\$20,000/\$100
For Your Spouse/Same Gender Domestic Partner	\$5,000/\$50	\$10,000/\$100

The chart shows what this coverage will cost for you and your spouse/same gender domestic partner at the various coverage levels.

2020 BIWE	EKLY PAYROLL DED	OUCTIONS FOR CRI	TICAL ILLNESS INS	URANCE	
	For	You	For You & Your Spouse*		
Age	\$10,000	\$20,000	\$10,000/\$5,000	\$20,000/\$10,000	
18-25	\$2.34	\$3.99	\$3.84	\$6.29	
26-30	\$2.93	\$5.15	\$4.72	\$8.04	
31-35	\$3.42	\$6.13	\$5.46	\$9.51	
36-40	\$4.51	\$8.32	\$7.09	\$12.78	
41-45	\$5.69	\$10.67	\$8.86	\$16.32	
46-50	\$6.61	\$12.51	\$10.24	\$19.08	
51-55	\$9.83	\$18.96	\$15.08	\$28.75	
56-60	\$9.58	\$18.45	\$14.70	\$27.99	
61-65	\$19.04	\$37.38	\$28.89	\$56.38	
66+	\$33.32	\$65.94	\$50.31	\$99.22	

^{*}The coverage amount for your spouse/same gender domestic partner will be one-half of your coverage amount. For example, if you enroll for \$10,000 of coverage for yourself, the coverage amount for your spouse/same gender domestic partner will be \$5,000. If you are 40 years of age, you would pay (each pay period) \$4.51 for \$10,00 of coverage on yourself plus an additional \$2.58 for \$5,000 of coverage for your spouse/same gender domestic partner for a total of \$7.09.

GROUP ACCIDENT INSURANCE

At home or on the road — accidents can happen. Aflac can help. Their accident insurance plan pays cash benefits to help with unexpected costs associated with a covered accident, such as ambulance rides, wheelchairs and emergency room visits. Aflac pays benefits directly to you to help pay bills or help with everyday living expenses. The chart below shows the cost to participate in both the Low and High benefit levels.

HOSPITAL INDEMNITY

Even a minor trip to the hospital can present you with unexpected expenses and medical bills. Other coverage like the PEHP may pay only a portion of your entire stay. Aflac's hospital indemnity plan provides financial assistance to enhance your current coverage. The hospital indemnity plan pays cash benefits directly to you during a covered hospitalization, so you can avoid dipping into savings to cover out-of-pocket expenses.

Here's a quick look at how this plan works

- You elect the Aflac Group Hospital Indemnity High plan for you and your family.
- Your child has a high fever and goes to the emergency room. The doctor admits your child to the hospital for two days.
- The Aflac Group Hospital Indemnity High plan pays you \$1,400 (Hospital Admission of \$1,000 and Hospital Confinement of \$200 per day).

Review the information outlined below for the biweekly rates for both the Accident Insurance and the Group Hospital Indemnity plan.

2020 BIWEEKLY PAYROLL DEDUCTIONS FOR	,,,,,,	DENT RANCE		PITAL MNITY
Coverage Category	Low*	High*	Low*	High*
Employee Only	\$3.33	\$6.65	\$5.37	\$10.48
Employee Plus Children	\$6.79	\$13.54	\$8.68	\$16.90
Employee Plus Spouse / Employee Plus Same Gender Domestic Partner	\$5.48	\$10.94	\$10.75	\$21.00
Employee Plus Family / Employee Plus Same Gender Domestic Partner and Children	\$8.94	\$17.83	\$14.06	\$27.42

^{*}Low and High refer to the benefit level you will receive for covered benefits. For example, the accident insurance covers expenses such as ambulance rides, emergency room visits, surgery and anesthesia, prescriptions, major diagnostic testing and burns. The hospital indemnity plan provides benefits for hospital confinements, hospital admissions hospital intensive care. See the Aflac Group Accident Insurance and Group Hospital Indemnity brochure posted on the OTM Service Portal for the Low and High benefits that each plan pays.

COVERAGE FACTS FOR ALL AFLAC COVERAGES

- Coverage is available for you, your spouse/same gender domestic partner and children.
- Coverage is guaranteed-issue, meaning Aflac will ask no health questions to extend coverage.
- You may continue your coverage in the event you change jobs.
- You will pay premiums through convenient payroll deduction as shown in the charts on pages 30 and 31.

EVERYONE LOVES A DISCOUNT

Parkland partners with Beneplace for the Employee Discount Program that features products and services you use every day. To see discounted products and services, go to beneplace.com/parkland.



Auto & Home Insurance

As a Parkland employee, you will have access to special group rates on Auto & Home coverage from two top-rated insurance carriers — Liberty Mutual and Travelers. These plans are tailored specifically to you as a Parkland employee, so you can protect what matters most.

When you sign up, Parkland will payroll deduct your payment for these plans. This automatic deduction will help to ensure that you don't miss a payment. You may start taking advantage of this Auto & Home coverage offering at any time throughout the year. For more information, including a free quote, contact Travelers at 1.888.695.4640 or Liberty Mutual at 1.800.699.3741.

Legal Protection Program

Unresolved legal matters can cause stress, hardship or financial challenges in your life. The Parkland legal program can help. For \$8.31 per pay period, you may participate. This cost is significantly lower than the national average. To learn more about the legal program, research legal topics and more, contact ARAG Legal Center, the administrator of our legal program, at 1.800.247.4184. You may also access the **ARAGLegalCenter.com** using Access Code 17502ph.

Pet Insurance Program

Pets need protection, too. The pet insurance program provides health care coverage for your dog, cat, bird, hamster or other exotic pet. As a Parkland employee, you'll receive a 5% group discount on your policy. Owners of multiple pets are entitled to receive additional discounts. This coverage offers you peace of mind because your pets are protected if they are injured or become ill. Easy to use, this program reimburses you for eligible veterinary expenses related to surgeries, hospitalization, X-rays, prescription medications and more. Best of all, you're free to visit any veterinarian, anywhere in the world.

For more information or to enroll, call Nationwide, the administrator of our pet insurance program, at 1.877.PETS.VPI (1.877.738.7874).

Fitness Program: Active&Fit Direct

Active&Fit Direct through Beneplace makes working out easy. You and your family members (age 18 or older) may sign up in three easy steps:

Step 1: Pick a fitness center near you. Choose from 10,000 fitness centers and YMCAs.

Step 2: Join the program for a \$75 setup fee (\$25 enrollment fee and two \$25 monthly fees) plus applicable taxes. Print your Active&Fit Direct card.

Step 3: Get started! Bring the card to your selected fitness center. Link your workout to a fitness device or app.

To sign up, go to **beneplace.com/parkland** or contact Active&Fit Direct at 1.844.646.2746. After three consecutive months of participation at your selected fitness center, you may discontinue your membership at any time with a 30-day notice.

ADDITIONAL BENEFIT PROGRAMS

Employee Assistance Program (EAP)

Sometimes it's a tough world out there! To help you deal with personal problems that affect your relationships at home and at work, Parkland sponsors an Employee Assistance Program (EAP) as part of its benefits program.

A confidential program, the EAP offers you and your family members a set number of counseling sessions per problem. Services through the EAP are provided at no cost to you, unless you are referred to an outside provider. These referrals will be made based on your health care benefits and your individual needs.

Available around the clock, EAP experienced counselors can help you address issues related to:

Family problems Interpersonal communication

Single Parenting

Alcohol or drug problems

Dual careers Life transition

Anxiety/stress Aging parents

Transgender support

Depression Unresolved grief

Parent/child conflict Marital problems

Job "burnout"

Sexual problems Work-related problems

Personal concerns

Divorce

Problems of adolescence

Career change

Legal matters Financial pressures

Relationships

Physical abuse

Eating disorders

The EAP is there to help ... 24 hours a day, 7 days a week. All it takes is a phone call from you. If you want to seek assistance from an EAP counselor, contact ComPsych Guidance Resources at 1.844.216.8399.

Tuition Reimbursement

After 6 months of service, full-time and part-time with benefits employees may receive reimbursement of tuition for a grade of C or higher according to this schedule:

- Up to \$4,500 per calendar year for a doctoral degree (PhD).*
- Up to \$4,500 per calendar year for a master's degree.*
- Up to \$3,500 per calendar year for a bachelor's degree.*
- Up to \$2,000 per calendar year for an associate's degree.*
- * Reimbursement amounts for part-time-with-benefits employees will be 50% of the above reimbursement maximums.

Submit a first-time course approval application to the program coordinator (not your immediate supervisor/manager) no later than the course start date of the first quarter, semester or academic term. Applications will not be accepted after the course start date.

Upon application approval, you will pay the cost of the course and receive reimbursement upon successful course completion and continued eligibility. To receive your reimbursement, submit your grades and an itemized invoice of tuition/ fees along with proof of payment within 60 days after course completion. For more information, click on the EdAssist icon after logging on to Parkland Pathways.



PART-TIME-WITHOUT-BENEFITS EMPLOYEES

As a part-time-withoutbenefits employee, you may participate in Parkland's flexible spending accounts, the Supplemental Retirement Plan (excluding the Parkland match), the supplemental voluntary insurance coverages (Critical Illness Insurance, Group Accident Insurance and Hospital Indemnity), the legal protection program and the pet insurance program. Eligible health care costs incurred may be reimbursed through the Health Care Spending Account. You enroll in Parkland's spending accounts through MyParkland. These and other notices can be viewed and printed from the Intranet at phhs.sharepoint.com/

Pages/Benefits.aspx.

2020 Privacy Reminder Notice

We are required by law to keep your health information private. The Notice of Privacy Practices explains how we use health information about you. It also lets you know when we can share that information with others. It tells you about your rights to your health information and how you can use those rights. If you would like a copy of the Parkland Employee Health Plan Notice of Privacy Practices, please call 469.419.3000 (ext. 7-3000). You can also write us at:

Parkland Employee Health Plan
Office of Talent Management, Benefits Department – Support Building B
5200 Harry Hines Boulevard
Dallas, Texas 75235

NOTIFICACIÓN DEL AVISO DE PRÁCTICAS DE PROVACIDAD

Por ley, estamos obligados a mantener su información médica de manera confidencial. El Aviso de Práctices de confidencialidad explica cómo usamos su información médica. También le informa cuándo podemos compartir esa información a otras personas. Le habla sobre los derechos que usted tiene a su información médica y cómo puede usar esos derechos.

Si desea una copia de la Notificación de Prácticas Privadas de Parkland Employee Health Plan, por favor llame al 469.419.3000 (ext. 7-3000). También puede escribirnos a:

Parkland Employee Health Plan
Office of Talent Management, Benefits Department — Support Building B
5200 Harry Hines Boulevard
Dallas, Texas 75235

Women's Health and Cancer Rights Act of 1998

As a result of the Women's Health and Cancer Rights Act of 1998, if you have breast reconstruction in connection with a mastectomy, coverage will be available as follows:

- Reconstruction of the breast on which the mastectomy was performed,
- Surgery and reconstruction of the other breast to produce a symmetrical appearance,
- Prostheses (e.g., breast implant) and
- Treatment for physical complications of the mastectomy, including lymphedema.

Benefit payment is subject to the deductible and benefits under the plan.

Newborns' and Mothers' Health Protection Act

Federal law prevents group health plans from restricting benefits for hospital stays in connection with childbirth to less than 48 hours following a normal delivery or 96 hours following a cesarean section. However, the mother's or newborn's attending provider, after consulting with the mother, can discharge the mother or her newborn earlier than 48 or 96 hours, as applicable.

IMPORTANT NOTICES

Medicaid and the Children's Health Insurance Program (CHIP) Offer Free Or Low-Cost Health Coverage

If you or your children are eligible for Medicaid or CHIP and you are eligible for health coverage from your employer, your state may have a premium assistance program that can help pay for coverage, using funds from their Medicaid or CHIP programs. If you or your children are not eligible for Medicaid or CHIP, you will not be eligible for these premium assistance programs, but you may be able to buy individual insurance coverage through the Health Insurance Marketplace. For more information, visit **healthcare.gov.**

If you or your dependents are already enrolled in Medicaid or CHIP and you live in a state listed below or on the following page, contact your state Medicaid or CHIP office to find out if premium assistance is available. If you or your dependents are NOT currently enrolled in Medicaid or CHIP, and you think you or any of your dependents might be eligible for either of these programs, contact your state Medicaid or CHIP office or dial **1-877-KIDS NOW (543-7669)** or **insurekidsnow.gov** to find out how to apply. If you qualify, ask the state if it has a program that might help you pay the premiums for an employer-sponsored plan.

If you or your dependents are eligible for premium assistance under Medicaid or CHIP, as well as eligible under your employer plan, your employer must allow you to enroll in your employer plan if you are not already enrolled. This is called a "special enrollment" opportunity, and **you must request coverage within 60 days of being determined eligible for premium assistance**. If you have questions about enrolling in your employer plan, contact the Department of Labor at **askebsa.dol.gov** or **1-866-444-EBSA (3272)**.

If you live in one of the following states, you may be eligible for assistance paying your employer health plan premiums. The following list of states is current as of July 31, 2019. Contact your state for further information on eligibility.

ALABAMA — Medicaid

Website: http://myalhipp.com/ Phone: 1-855-692-5447

ALASKA — Medicaid

The AK Health Insurance Premium

Payment Program

Website: http://myakhipp.com/ Phone: 1-866-251-4861

Email: CustomerService@MyAKHIPP.com Medicaid Eligibility: http://dhss.alaska.gov/

dpa/Pages/medicaid/default.aspx

ARKANSAS — Medicaid

Website: http://mvarhipp.com/

Phone: 1-855-MyARHIPP (855-692-7447)

COLORADO — Medicaid and CHIP

Medicaid Website:

https://www.healthfirstcolorado.com/ Phone: 1-800-221-3943/ State Relay 711

CHP+ Website:

Colorado.gov/pacific/hcpf/child-health-plan-plus CHP+ Phone: 1-800-359-1991/ State Relay 711

FLORIDA — Medicaid

Website: http://flmedicaidtplrecovery.com/hipp/

Phone: 1-877-357-3268

GEORGIA — Medicaid

Website: https://medicaid.georgia.gov/health-insurance-premium-payment-program-hipp Phone: 1-678-564-1162 ext 2131

INDIANA — Medicaid

Healthy Indiana Plan for low-income

adults ages 19-64

Website: http://www.in.gov/fssa/hip/

Phone: 1-877-438-4479 All other Medicaid

Website: http://www.indianamedicaid.com

Phone: 1-800-403-0864

IOWA — Medicaid

Website: http://dhs.iowa.gov/hawk-i

Phone: 1-800-257-8563

KANSAS — Medicaid

Website: http://www.kdheks.gov/hcf/

Phone: 1-785-296-3512

KENTUCKY — Medicaid

Website: https://chfs.ky.gov Phone: 1-800-635-2570

LOUISIANA — Medicaid

Website: http://dhh.louisiana.gov/index.cfm/

subhome/1/n/331 Phone: 1-888-695-2447

MAINE — Medicaid

Website: http://www.maine.gov/dhhs/ofi/

public-assistance/index.html Phone: 1-800-442-6003 TTY: Maine Relay 711

MASSACHUSETTS — Medicaid and CHIP

Website: http://www.mass.gov/eohhs/gov/

departments/masshealth/ Phone: 1-800-862-4840

MINNESOTA — Medicaid

Website: https://mn.gov/dhs/people-we-serve/seniors/health-care/health-care-programs/programs-and-services/other-insurance.jsp

Phone: 1-800-657-3739

MISSOURI — Medicaid

Website: http://www.dss.mo.gov/mhd/

participants/pages/hipp.htm Phone: 1-573-751-2005

MONTANA — Medicaid

Website: http://dphhs.mt.gov/ MontanaHealthcarePrograms/HIPP

Phone: 1-800-694-3084

NEBRASKA — Medicaid

Website: http://www.ACCESSNebraska.ne.gov

Phone: 1-855-632-7633 Lincoln: 1-402-473-7000 Omaha: 1-402-595-1178

NEVADA — Medicaid

Website: https://dhcfp.nv.gov Phone: 1-800-992-0900

NEW HAMPSHIRE — Medicaid

Website: https://www.dhhs.nh.gov/oii/hipp.htm

Phone: 1-603-271-5218

HIPP program: 1-800-852-3345, ext 5218

NEW JERSEY — Medicaid and CHIP

Medicaid Website: http://www.state.nj.us/ humanservices/dmahs/clients/medicaid/ Medicaid Phone: 1-609-631-2392

CHIP Website: http://www.njfamilycare.org/

index.html

CHIP Phone: 1-800-701-0710

NEW YORK — Medicaid

Website: https://www.health.ny.gov/

health_care/medicaid/ Phone: 1-800-541-2831

NORTH CAROLINA — Medicaid

Website: https://medicaid.ncdhhs.gov/

Phone: 1-919-855-4100

NORTH DAKOTA — Medicaid

Website: http://www.nd.gov/dhs/services/

medicalserv/medicaid/ Phone: 1-844-854-4825 OKLAHOMA — Medicaid and CHIP

Website: http://www.insureoklahoma.org

Phone: 1-888-365-3742

OREGON — Medicaid

Website: http://healthcare.oregon.gov/Pages/

ndex.aspx

http://www.oregonhealthcare.gov/index-es.html

Phone: 1-800-699-9075

PENNSYLVANIA — Medicaid

Website: http://www.dhs.pa.gov/provider/medicalassistance/

healthinsurancepremiumpaymenthippprogram/

index.htm

Phone: 1-800-692-7462

RHODE ISLAND — Medicaid and CHIP

Website: http://www.eohhs.ri.gov/ Phone: 1-855-697-4347 or 401-462-0311

(Direct RIte Share Line)

SOUTH CAROLINA — Medicaid

Website: https://www.scdhhs.gov

Phone: 1-888-549-0820

SOUTH DAKOTA — Medicaid

Website: http://dss.sd.gov Phone: 1-888-828-0059

TEXAS — Medicaid

Website: http://gethipptexas.com/

Phone: 1-800-440-0493

UTAH — Medicaid and CHIP

Medicaid Website: https://medicaid.utah.gov/ CHIP Website: http://health.utah.gov/chip

Phone: 1-877-543-7669

VERMONT — Medicaid

Website: http://www.greenmountaincare.org/

Phone: 1-800-250-8427

VIRGINIA — Medicaid and CHIP

Website: http://www.coverva.org/programs_

premium assistance.cfm

Medicaid Phone: 1-800-432-5924 CHIP Phone: 1-855-242-8282

WASHINGTON — Medicaid

Website: https://www.hca.wa.gov/ Phone: 1-800-562-3022 ext. 15473

WEST VIRGINIA — Medicaid

Website: http://mywvhipp.com/ Phone: 1-855-MyWVHIPP

(1-855-699-8447)

WISCONSIN — Medicaid and CHIP

Website: https://www.dhs.wisconsin.gov/

publications/p1/p10095.pdf Phone: 1-800-362-3002

WYOMING — Medicaid

Website: https://wyequalitycare.acs-inc.com/

Phone: 1-307-777-7531

To see if any more states have added a premium assistance program since July 31, 2019, or for more information on special enrollment rights, you can contact either:

U.S. Department of Labor

Employee Benefits Security Administration www.dol.gov/agencies/ebsa 1-866-444-EBSA (3272)

U.S. Department of Health and Human Services

Centers for Medicare & Medicaid Services www.cms.hhs.gov 1-877-267-2323, Menu Option 4, Ext. 61565

IMPORTANT NOTICES

Health Insurance Marketplace Coverage Options and Your Health Coverage

PART A: GENERAL INFORMATION

When key parts of the health care law took effect in 2014, Americans gained a new way to buy health insurance: the Health Insurance Marketplace. To assist you as you evaluate options for you and your family, this notice provides some basic information about the Marketplace and employment-based health coverage offered by your employer.

What is the Health Insurance Marketplace?

The Marketplace is designed to help you find health insurance that meets your needs and fits your budget. The Marketplace offers "one-stop shopping" to find and compare private health insurance options. You may also be eligible for a new kind of tax credit that lowers your monthly premium right away. Open enrollment for health insurance coverage through the Marketplace begins in October 2020, for coverage starting as early as January 1, 2020.

Can I Save Money on my Health Insurance Premiums in the Marketplace?

You may qualify to save money and lower your monthly premium, but only if your employer does not offer coverage, or offers coverage that doesn't meet certain standards. The savings on your premium that you're eligible for depends on your household income.

Does Employer Health Coverage Affect Eligibility for Premium Savings through the Marketplace?

Yes. If you have an offer of health coverage from your employer that meets certain standards, you will not be eligible for a tax credit through the Marketplace and may wish to enroll in your employer's health plan. However, you may be eligible for a tax credit that lowers your monthly premium, or a reduction in certain cost-sharing if your employer does not offer coverage to you at all or does not offer coverage that meets certain standards. If the cost of a plan from your employer that would cover you (and not any other members of your family) is more than 9.5% of your household income for the year, or if the coverage your employer provides does not meet the "minimum value" standard set by the Affordable Care Act, you may be eligible for a tax credit.¹

Note: If you purchase a health plan through the Marketplace instead of accepting health coverage offered by your employer, then you may lose the employer contribution (if any) to the employer-offered coverage. Also, this employer contribution — as well as your employee contribution to employer-offered coverage — is often excluded from income for federal and state income tax purposes. Your payments for coverage through the Marketplace are made on an after-tax basis.

 1 An employer-sponsored health plan meets the "minimum value standard" if the plan's share of the total allowed benefit costs covered by the plan is no less than 60% of such costs. Form Approved OMB No. 1210 - 0149 (expires 05-31-2020)

How Can I Get More Information?

For more information about your coverage offered by your employer, please check your Summary Plan Description or contact the Parkland Benefits department at 469.419.3000 (ext. 7-3000).

The Marketplace can help you evaluate your coverage options, including your eligibility for coverage through the Marketplace and its cost. Please visit HealthCare.gov for more information, including an online application for health insurance coverage and contact information for a Health Insurance Marketplace in your area.

PART B: INFORMATION ABOUT HEALTH COVERAGE OFFERED BY YOUR EMPLOYER

This section contains information about any health coverage offered by your employer. If you decide to complete an application for coverage in the Marketplace, you will be asked to provide this information. This information is numbered to correspond to the Marketplace application.

3.	Employer name Dallas County Hospital District	4. Employer Identification Number (EIN)	
5.	Employer address 5200 Harry Hines Blvd	6. Employer phone number 469.419.3000 (ext. 7-3000)	
7.	City Dallas	8. State TX	9. ZIP code 75235
10.	Who can we contact about employee health coverage at this job? Parkland Benefits Department		
11.	Phone number (if different from above) Same as above	12. Email address Lisa.Dutton@phhs.org	

Here is some basic information about health coverage offered by this employer:

 the is some basic information about health coverage orieled by this employer.
As your employer, we offer a health plan to:
☐ All employees.
☐ Some employees. Eligible employees are:
Full time employeesPart time with benefits
With respect to dependents:
☐ We do offer coverage. Eligible dependents are:
 Your lawful spouse as recognized by Texas Law
 Any child of yours who is: 1) less than 26 yrs old, 2) legally adopted, 3) children for whom you are the legal guardian, and 4) grandchildren for whom you have legal custody
☐ We do not offer coverage.
If checked, this coverage meets the minimum value standard, and the cost of this coverage to you is intended to be affordable, based on employee wages.

If you decide to shop for coverage in the Marketplace, HealthCare.gov will guide you through the process. Here's the employer information you'll enter when you visit HealthCare.gov to find out if you can get a tax credit to lower your monthly premiums.

^{**} Even if your employer intends your coverage to be affordable, you may still be eligible for a premium discount through the Marketplace. The Marketplace will use your household income, along with other factors, to determine whether you may be eligible for a premium discount. If, for example, your wages vary from week to week (perhaps you are an hourly employee or you work on a commission basis), if you are newly employed mid-year, or if you have other income losses, you may still qualify for a premium discount.

The information below corresponds to the Marketplace Employer Coverage Tool. Completing this section is optional for employers, but will help ensure employees understand their coverage choices.

40.1		d 19 91 1	a for coverage offered	hy this employer or wil	I the employee be	e eligible in the nex	kt 3 months?
	the employee c Yes (Continue	, ,	e for coverage offered	by this employer, or will		J	
			eligible today, including (mm/dd/	as a result of a waiting yyyy) (Continue)	or probationary p	eriod, when is the e	employee eligible
	No (STOP and	I return this for	m to employee)				
1/L D	oos the employe	or offer a healt	h plan that mosts the	minimum value standar	d*1		
	Yes (Go to qu		ii piaii tiiat illeets tile	IIIIIIIIIIIIIIII value Standal	u !		
			m to amplayed				
	No (STOP and	return this for	m to employee)				
		المساعد والماسو				- /-l/4 to -l., -l- f	: \. f +
ei ai	mployer has wel ny tobacco cessa	Iness programs	s, provide the premium s, and didn't receive an	ne standard* offered on in that the employee wo ny other discounts based miums for this plan? \$ _	uld pay if he/she I on wellness pro	received the maxim grams.	
ei ai a.	mployer has wel ny tobacco cessa . How much wo	Iness programs ation programs ould the emplo	s, provide the premium s, and didn't receive an yee have to pay in pren	n that the employee wo ny other discounts based	uld pay if he/she I on wellness pro	received the maxim grams.	
er a. b. If the	mployer has wel ny tobacco cessa . How much wo . How often?	Iness programs ation programs buld the employ Weekly	s, provide the premium s, and didn't receive an yee have to pay in pren □ Every 2 weeks	n that the employee wony other discounts based niums for this plan? \$ _	úld pay if he/she I on wellness pro ☐ Monthly	received the maxim grams. Quarterly	um discount for ☐ Yearly
er a. b. If the return	mployer has wel ny tobacco cessa . How much wo . How often? plan year will en n form to employ	Iness programs ation programs build the employ Weekly and soon and yourse.	s, provide the premium s, and didn't receive an yee have to pay in pren □ Every 2 weeks	n that the employee wony other discounts based miums for this plan? \$ Twice a month n plans offered will chan	úld pay if he/she I on wellness pro ☐ Monthly	received the maxim grams. Quarterly	um discount for ☐ Yearly
er a. b. If the return	mployer has wel ny tobacco cessa . How much wo . How often? plan year will en n form to employ	Iness programs build the employed weekly and soon and you wee.	s, provide the premium, and didn't receive an yee have to pay in pren Every 2 weeks ou know that the health make for the new plar	n that the employee wony other discounts based miums for this plan? \$ Twice a month n plans offered will chan	úld pay if he/she I on wellness pro ☐ Monthly	received the maxim grams. Quarterly	um discount for ☐ Yearly
er and a. b. If the return	mployer has welny tobacco cessar. How much wo how often? plan year will en form to employ /hat change will Employer won Employer will	Iness programs ation programs build the employend soon and your the employer offer health start offering h	s, provide the premium, and didn't receive an yee have to pay in pren Every 2 weeks ou know that the health make for the new plar coverage ealth coverage to empl	n that the employee wony other discounts based miums for this plan? \$ Twice a month n plans offered will chan	idd pay if he/she d on wellness pro Monthly ge, go to question	received the maximgrams. Quarterly 16. If you don't kn	☐ Yearly now, STOP and ble only to the
er an a. b. If the return 16. W	mployer has welny tobacco cessar. How much wo have the how often? plan year will en form to employ /hat change will Employer won Employer will employee that	Iness programs ation programs ould the employend soon and youree. the employer 't offer health start offering he meets the mir	s, provide the premium, and didn't receive an yee have to pay in pren Every 2 weeks ou know that the health make for the new plar coverage ealth coverage to emplaimum value standard."	that the employee wony other discounts based in the plan? \$ Twice a month in plans offered will chant in year?	uld pay if he/she don wellness pro Monthly ge, go to question emium for the low tt the discount for	received the maximgrams. Quarterly 16. If you don't known the control of the co	☐ Yearly now, STOP and ble only to the

^{*}An employer-sponsored health plan meets the "minimum value standard" if the plan's share of the total allowed benefit costs covered by the plan is no less than 60% of such costs (Section 36B(c)(2)(C)(ii) of the Internal Revenue Code of 1986)

IMPORTANT NOTICES

Medicare Notice

CREDITABLE COVERAGE NOTICE FROM THE PARKLAND EMPLOYEE HEALTH PLAN ABOUT YOUR PRESCRIPTION DRUG COVERAGE AND MEDICARE

Please read this notice carefully and keep it where you can find it. This notice has information about your current prescription drug coverage with the Parkland Employee Health Plan (PEHP) and about your options under Medicare's prescription drug coverage. This information can help you decide whether you want to join a Medicare drug plan. If you are considering joining, compare your current coverage, including which drugs are covered at what cost, with the coverage and costs of the plans offering Medicare prescription drug coverage in your area. Information about where you can get help to make decisions about your prescription drug coverage is at the end of this notice.

There are two important things you need to know about your current coverage and Medicare's prescription drug coverage:

- 1. Medicare prescription drug coverage became available in 2006 to everyone with Medicare. You can get this coverage if you join a Medicare Prescription Drug Plan or join a Medicare Advantage Plan (like an HMO or PPO) that offers prescription drug coverage. All Medicare drug plans provide at least a standard level of coverage set by Medicare. Some plans may also offer more coverage for a higher monthly premium.
- 2. Parkland Health & Hospital System has determined that the prescription drug coverage offered by the Parkland Employee Health Plan is, on average for all plan participants, expected to pay out as much as the standard Medicare prescription drug coverage pays and is, therefore, considered Creditable Coverage. Because your existing coverage is Creditable Coverage, you can keep this coverage and not pay a higher premium (a penalty) if you later decide to join a Medicare drug plan.

When can you join a Medicare drug plan?

You can join a Medicare drug plan when you first become eligible for Medicare and each year from Oct. 15 through Dec. 7. However, if you lose your current creditable prescription drug coverage, through no fault of your own, you will also be eligible for a two-month Special Enrollment Period (SEP) to join a Medicare drug plan.

What happens to your current coverage if you decide to join a Medicare drug plan?

If you decide to join a Medicare drug plan, your current Parkland Employee Health Plan coverage will not be affected. If you do decide to join a Medicare drug plan and drop your current Parkland Employee Health Plan coverage, be aware that you and your dependents may not be able to get this coverage back.

When will you pay a higher premium (penalty) to join a Medicare drug plan?

You should also know that if you drop or lose your current coverage with the Parkland Employee Health Plan and don't join a Medicare drug plan within 63 continuous days after your current coverage ends, you may pay a higher premium (a penalty) to join a Medicare drug plan later.

If you go 63 continuous days or longer without creditable prescription drug coverage, your monthly premium may go up by at least 1% of the Medicare base beneficiary premium per month for every month that you did not have that coverage. For example, if you go 19 months without creditable coverage, your premium may consistently be at least 19% higher than the Medicare base beneficiary premium. You may have to pay this higher premium (a penalty) as long as you have Medicare prescription drug coverage. In addition, you may have to wait until the following October to join.

Medicare Notice (continued)

FOR MORE INFORMATION ABOUT THIS NOTICE OR YOUR CURRENT PRESCRIPTION DRUG COVERAGE

For more information, contact Lisa Dutton, Vice President Total Rewards, at 469.419.3000 (ext. 7-3000).

Note: You will receive this notice each year. You will also get it before the next period you can join a Medicare drug plan, and if this coverage through the Parkland Employee Health Plan changes. You also may request a copy of this notice at any time.

FOR MORE INFORMATION ABOUT YOUR OPTIONS UNDER MEDICARE PRESCRIPTION DRUG COVERAGE

More detailed information about Medicare plans that offer prescription drug coverage is in the *Medicare & You* handbook. You'll get a copy of the handbook in the mail every year from Medicare. You may also be contacted directly by Medicare prescription drug plans.

For more information about Medicare prescription drug coverage:

- Visit medicare.gov.
- Call your state Health Insurance Assistance Program (see the inside back cover of the *Medicare & You* handbook for their telephone number) for personalized help.
- Call 1.800.MEDICARE (1.800.633.4227). TTY users should call 1.877.486.2048.

If you have limited income and resources, extra help paying for Medicare prescription drug coverage is available. For information about this extra help, contact the Social Security Administration (SSA) at socialsecurity.gov or 1.800.772.1213 (TTY 1.800.325.0778).

Date	Sept. 30, 2019		
Name of Entity/Sender	Parkland Benefits Department/ Parkland Employee Health Plan		
Contact/Position/Office	Lisa Dutton, Vice President Total Rewards		
Address	5200 Harry Hines Boulevard Support Building B Dallas, Texas 75235		
Phone Number	469.419.3000 (ext. 7-3000)		
Email Address	Lisa.Dutton@phhs.org		

¹ According to the Paperwork Reduction Act of 1995, no persons are required to respond to a collection of information unless it displays a valid OMB control number. The valid OMB control number for this information collection is 0938-0990. The time required to complete this information collection is estimated to average 8 hours per response initially, including the time to review instructions, search existing data resources, gather the data needed, and complete and review the information collection. If you have comments concerning the accuracy of the time estimate(s) or suggestions for improving this form, please write to: CMS, 7500 Security Boulevard, Attn: PRA Reports Clearance Officer, Mail Stop C4-26-05, Baltimore, Maryland 21244-1850. CMS Form 10182-CC Updated April 1, 2011

Remember

Keep this Creditable
Coverage notice. If you
decide to join one of the
Medicare drug plans, you
may be required to provide
a copy of this notice when
you join to show whether
you have maintained
creditable coverage and
whether you are required
to pay a higher premium
(a penalty).

2020 PARKLAND BENEFIT RESOURCES

To learn about our benefits, contact Shared Services online 24/7 at Parkland Intranet > Self Service Portal > Office of Talent Management (portal.phhs.org > OTM Service Portal) or call 469.419.3000 (ext. 7-3000).

AUTO & HOME INSURANCE

Travelers: 1.888.695.4640 Liberty Mutual: 1.800.699.3741

DENTAI

Cigna Dental HMO & Cigna Dental PPO 1.800.Cigna24 (1.800.244.6224) Live customer service 24/7/365

Cigna.com

DEPENDENT VERIFICATION

Impact Interactive - 1.866.691.6551

EMPLOYEE DISCOUNTS

Beneplace (Employee Discounts) 1.800.683.2886 | Beneplace.com/parkland

EMPLOYEE ASSISTANCE PROGRAM (EAP)

ComPsych GuidanceResources®

1.844.216.8399 | GuidanceResources.com ID: PARKLAND | App: GuidanceResources® Now

EMPLOYMENT VERIFICATION

Group One

1.877.471.5463 | gp1.com
For employment verification requiring salary data, a personal identification number (PIN) is required. If a PIN has not been established, please call 972.293.5212 to set up a PIN before calling the Group One number above.

FITNESS PROGRAM

Active&Fit Direct

1.844.646.2746 | beneplace.com/parkland Choose from 10,000+ fitness centers with flexibility to change any time.

FLEXIBLE SPENDING ACCOUNTS

PayFlex

1.800.284.4885 | PayFlex.com User ID: Parkland employee number Password: Your ZIP code

LEAVE OF ABSENCE MANAGEMENT

Sedgwick (formerly York) - 1.844.263.3117

LEGAL PROGRAM

ARAG® Legal Center

1.800.247.4184 | AragLegalCenter.com

Access Code: 17502ph

LIFE INSURANCE (BASIC AND SUPPLEMENTAL)

Securian Financial (Minnesota Life) 1.866.293.6047 | LifeBenefits.com

MEDICAL

Parkland Employee Health Plan

(Full-time and part-time employees with benefits)

UMR, a UnitedHealthcare Company

1.877.370.0320 | umr.com

MedImpact (Pharmacy Benefit Manager) 1.800.788.2949

MedImpact Direct (Mail-Order Service)* 1.855.873.8739

*For prescriptions written by Tier 1 and Tier 2 providers that cannot be filled through the Parkland mail-order service

PARKLAND ON-SITE PHARMACIES**

Central Pharmacy

(located in the Ron J. Anderson, MD Clinic) 214.266.9090

Parkland Mail-Order Phone Line

214.590.1400

Your COPC Pharmacy

Check with your COPC pharmacy for hours.

**Only for prescriptions written by a Tier 1 provider at a Parkland facility

MY PARKLAND

PeopleSoft (for online enrollment)

From your Parkland computer: phhs.sharepoint.com From your home computer: https://hr.pmh.org/

psp/pshr/?cmd=login

User ID: Parkland employee number Password: PeopleSoft password

PET INSURANCE PROGRAM

Nationwide

1.877.PETS.VPI (1.877.738.7874)

 $Pet In surance. com/affiliates/parkland hospital_pr$

RETIREMENT

Supplemental Retirement Plan and Retirement Income Plan

Milliman Account Access:

1.800.995.2608 | MillimanBenefits.com Milliman Mobile Benefits App

On-Site Representative: http://milliman3.fullslate.com

SUPPLEMENTAL INSURANCE COVERAGES (CRITICAL ILLNESS, ACCIDENT AND

HOSPITAL INDEMNITY)
Aflac - 1.800.433.3036

TUITION REIMBURSEMENT

EdAssist - 1.844.358.1623 Log on through Parkland Pathways

VISION

Superior Vision Plan

1.800.507.3800 | SuperiorVision.com

WEIGHT LOSS PROGRAM

Real Appeal

1-844-344-REAL (7325) Email: help@realappeal.com

Website FAQ: https://realappeal.com/support

FOR 24/7 HELP

OTM Service Portal parkland.service-now.com/otm 469.419.3000 (ext. 7-3000)

or phhs.sharepoint.com

Take Advantage of These Helpful Resources Today

We encourage you to review these helpful resources while making your benefit enrollment decisions. Remember, you must enroll within 30 days of your hire date, change in employment status or life event. Otherwise, you will not be eligible for benefits until the next open enrollment period. You will enroll for your health & welfare benefits (medical, dental, vision, supplemental life and AD&D insurance, flexible spending accounts and supplemental voluntary insurance coverages) from MyParkland on the PeopleSoft Self-Service system. At any time, you may enroll in the Supplemental Retirement Plan at MillimanBenefits.com.



5200 Harry Hines Boulevard Office of Talent Management, Benefits Department Support Building B Dallas, Texas 75235

> Shared Services 469.419.3000 (ext. 7-3000)

> > January 2020